

# Payment Cards and Card Transactions

**Payment Statistics** 

# 2021

Year VIII · July 2022



# Contents

	Overview of the cards market of the Republic of Croatia
	Basic statistics of the Republic of Croatia 4
1	Introduction
	1.1 Structure of the publication
	1.2 Legal framework
	1.3 Methodology
2	Structure of the cards market and payments infrastructure
	2.1 Card payment schemes    12      Four-party card scheme in the RC    12      Three-party card scheme in the RC    13
	2.2 Payments infrastructure    15      ATM    15      EFTPOS terminal    18      EFTPOS terminal for withdrawal and deposit    19
3	Payment cards market in the RC20
	3.1 Payment cards       21         Payment cards statuses       24         Newly issued and deactivated payment cards       25         3.1.1 Degree of technological development of payment cards in the RC       26         EMV chip and magnetic payment cards       26         Contactless and contact payment cards       27
	3.2 Cardholders    28      Consumer    28      Business entities (non-consumers)    29
4	Card-based payment transactions
	<ul> <li>4.1 Total card-based payment transactions</li></ul>
	payment cards.34Purchases of goods and services.35Cash withdrawals38Cash deposits39Contractual debit.41Unauthorised use (fraud).41

4.1.2 International card-based payment transactions
5 Acquiring of payment transactions executed using payment cards
5.1 Total acquiring of payment transactions executed using payment cards 45
Business entities    47      Private persons (consumers)    47
5.1.1 Acquiring of payment transactions executed using payment cards issued
in the RC
Purchases of goods and services
Cash withdrawals
Cash deposits
5.1.2 Acquiring of payment transactions executed using payment cards issued
abroad
5.2 Comparison of the use of payment cards and of cash
6 Glossary
7 Appendix
7.1 List of tables
7.2 List of boxes
7.3 List of figures and charts

#### Publisher

Croatian National Bank Trg hrvatskih velikana 3, 10000 Zagreb Phone: +385 1 4564-555, Contact phone: +385 1 4565-006, Fax: +385 1 4564-687

#### www.hnb.hr

Those using data from this publication are requested to cite the source.

ISSN 1849-8930 (online)

## Overview of the cards market of the **Republic of Croatia**

## Basic statistics of the Republic of Croatia

#### Payment card issuers

21 credit institutions **2** electronic money institutions

#### Payment transaction acquirers

14 credit institutions 2 electronic money institutions 1 payment institutions

#### Card schemes (in alphabetic order)

Four-party card schemes

- MasterCard<sup>®</sup>
- Visa<sup>®</sup>

Three-party card schemes Diners Club International<sup>®</sup>

#### Population/business entities

Population: 3,888,529 Registered business entities: 0.307 million Crafts and trades and freelance occupations: 88,205 Surface: 56,594 km<sup>2</sup>

#### Number of cardholders

Consumers: 3.453 million Business entities (non-consumers): 0.250 million

#### Number of payment cards

Debit: 6.920 million Credit: 1.802 million

National card payments (issuers in the RC)

Number: 561.73 million Value: HRK 186,740.59 million

#### Infrastructure

EFTPOS terminals: 118,731 ATMs: 4,692

# **1** Introduction

Payment cards, used to initiate payment transactions, have been the most frequently used payment instrument for several years. In the Republic of Croatia (hereinafter referred to as "RC"), an average citizen has more than two payment cards in his/her wallet, and a single individual will often have several debit and credit cards.

On 31 December 2021, in all, 21 credit institutions and 2 electronic money institutions issued payment cards in the RC, and their users executed a total of 603.57 million of card-based payment transactions with a total value of HRK 201,303.92 million. In 2021, the number of total card-based payment transactions increased by 14.72%, and their value increased by 12.99% from 2020.

In the past two years the cards market in the RC has also witnessed changes brought about by technologies and functionalities. One of these changes is the increase in the number of contactless payment cards issued; 5,832,567 contactless payment cards had been issued by 31 December 2021, or 67% of the total number of issued payment cards.

The increase in the number of contactless payment cards must also have been due to the widespread infrastructure enabling the initiation of contactless payments. An example of this is the figure that over 90% of all active EFTPOS terminals in the RC enable the initiation of contactless payments to the holders of cashless payment cards.

As regards new trends in 2021, it is also important to mention that the number and value of national transactions executed through the Internet using payment cards issued in the RC were as much as 20 per cent higher than in 2020.

In addition, as a result of the continuing growth of card payments and the increasing number of card technology-based alternative payment methods, the share of the number of transactions paid using payment cards has been growing at a slow but steady pace relative to the number of cash payment transactions in the last few years. However, with regard to the ratio between card and cash payments, the trend for approximately every fourth fiscalised invoice to be paid by card and the other three by cash is continuing.

The purpose of this publication is to provide a comprehensive overview of the payment cards and card-based payment transactions market in the RC in 2021, with a comparison of the data with those for 2020, which should be equally useful to the users, payment service providers and the public in general.

### 1.1 Structure of the publication

The publication is divided into seven chapters.

The first chapter is the Introduction, which gives, in addition to the purpose and structure of the publication, a brief overview of the legal framework from which statistical data and basic methodological explanations have been collected.

The second chapter, under the title of 'Structure of the cards market and payments infrastructure', gives an insight into the models of card schemes and an overview of the basic accepting devices for payment cards (ATMs and EFTPOS terminals).

The third chapter, Payment cards market in the RC, provides data on the number of payment cards and the degree of their technological development.

Card-based payment transactions, the fourth chapter, gives an insight into data submitted by payment service providers – issuers for all national and international card-based payment transactions made using payment cards, issued by these same issuers.

The fifth chapter, Acquiring of payment transactions, provides insight into data submitted by payment service providers – acquirers for all transactions of the acquiring of card-based payment transactions executed with the payment cards of national and international issuers in the RC in kuna. A comparison of the use of payment cards and cash in the RC is also given.

The sixth chapter is a glossary.

The seventh chapter contains a list of tables, figures, charts and boxes from the publication.

#### **1.2 Legal framework**

The Republic of Croatia has completely aligned its legislation with the acquis in the area of payment operations. Through the Payment System Act (hereinafter referred to as 'PSA') payment services in the Republic of Croatia are regulated in the same way as in the rest of the EU. Thus, the services of payment card issuing and the acquiring of payment transactions are among the defined payment services.

Statistical data on payment cards, card-based payment transactions and accepting devices for payment cards are collected according to the Decision on the obligation to submit data on the payment system and electronic money (Official Gazette 147/2013 and 16/2017; hereinafter referred to as 'Decision'), which entered into force on 1 January 2014. The Decision prescribes the obligation of reporting to the Croatian National Bank (hereinafter referred to as 'CNB') on data respecting the payment system and electronic money, as well as about the content and manner of such reporting and reporting deadlines.

The Decision prescribes the scope of the data and the reporting entities. In addition to data on national payment transactions, data on international payment transactions are also collected, and the reporting period is a month.

Pursuant to the Decision, the reporting entities are the following:

- 1. credit institutions (banks and savings banks) with head offices in the RC;
- 2. electronic money institutions with head offices in the RC;
- 3. payment institutions with head offices in the RC;
- 4. branches of third-country credit institutions (or branches of banks) with head offices in the RC;
- 5. branches of third-country electronic money institutions with head offices in the RC;
- 6. branches of credit institutions from other member states with head offices in the RC;
- 7. branches of electronic money institutions from other member states with head offices in the RC;
- 8. branches of payment institutions from other member states with head offices in the RC;
- 9. agents of payment service providers from other member states with head offices in the RC, through which these payment service providers provide payment services in the RC, provided that these agents have been authorised to provide payment services; and
- 10. the Financial Agency.

The Decision prescribes the compilation and submission of data on the payment system and electronic money through 11 Reports:

- Credit transfer report;
- Money remittance report;
- Direct debit report;
- Credits to/debits from the accounts by simple book entry report;
- Cash report;
- Cheques and bills of exchange report;
- Issuing of payment instruments report;
- Accounts report;
- Infrastructure report;
- Acquiring of payment instruments report; and
- Legal authority report.

The publication gives an overview of payment cards and card-based payment transactions for 2021 and includes a comparison of the data with those for 2020, 2019, 2018 and partially for 2017, based on statistical data collected in three reports: Issuing of payment instruments, Acquiring of payment cards and Infrastructure.

#### 1.3 Methodology

The methodology of collecting data in accordance with the Decision is based on predefined terms, which are harmonised with legal provisions, the ECB's Regulation (EU) No 1409/2013 of 28 November 2013 on payment statistics (ECB/2013/43)<sup>1</sup> and other standards accepted in the cards market.

It was data obtained from payment service providers (reporting entities) that were primarily used in preparing the publication. A much smaller share of data was collected from business entities – providers of card infrastructure services (Sub-chapter 2.2) and from the Ministry of Finance of the Republic of Croatia – Tax Administration (Sub-chapter 5.2).

The payment service providers (reporting entities), whose data were used in the preparation of the publication include:

1. credit institutions (banks) that have obtained authorisation from the CNB, which includes authorisation to provide the payment services

Regulation (EU) No 1409/2013 of the European Central Bank of 28 November 2013 on payment statistics (ECB/2013/43).

of the issuing of payment cards and the acquiring of transactions executed using payment cards;

- electronic money institutions<sup>2</sup> that have obtained authorisation from the CNB to provide the payment services of the issuing of payment cards and the acquiring of payment transactions executed using payment cards; and
- 3. payment institutions that have obtained authorisation from the CNB to provide the payment services of acquiring payment transactions executed using payment cards.

The publication provides a complete overview of the cards market in the RC for 2021, that is, it presents aggregated statistical data on:

- payments infrastructure shown with the balance at the end of the last day of the reporting period (month);
- payment cards shown at a monthly level or with the balance at the end of the last day of the reporting period (month);
- card-based payment transactions shown at a monthly or an annual level;
- transactions of the acquiring of payment transactions executed using payment cards – shown at a monthly or an annual level.

Data on card-based payment transactions are collected in the original currency, i.e. in the currency in which the transaction takes place (transaction currency). For the purposes of the publication, all transactions in other currencies are recalculated in kuna at the CNB's midpoint exchange rate on the last day of the reporting period. Data on the par value of transactions are shown in kuna without lipa.

Detailed methodological explanations related to the individual terms of the Report are given in each chapter separately.

The basic terms defined by the PSA, which refer to the area of payment cards and card-based payment transactions, are the following:

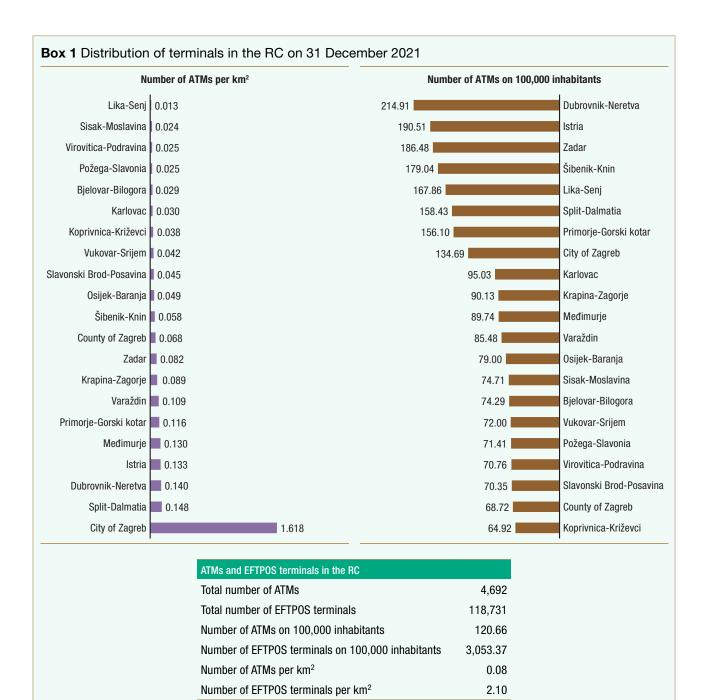
 'payment card' means a device enabling its holder to make payments for goods and services either through an accepting device for payment cards or remotely, and/or to withdraw cash and/or use other services at an ATM or another self-service device and to transfer funds and which enables payment transaction initiation and its execution within a card payment scheme;

<sup>2</sup> Not including data submitted by electronic money institutions that at the same time carry out the activity of telecommunications services.

- 'national payment transaction' means a payment transaction the execution of which involves a payer's payment service provider and a payee's payment service provider, or only one payment service provider, operating in the RC;
- 'international payment transaction' means a payment transaction the execution of which involves two payment service providers, one of which (of either the payee or the payer) operates in the RC, while the other payment service provider (of either the payer or the payee) operates in a third country or another member state;
- 'card payment scheme' means a set of functions, procedures, rules and devices enabling the holder of a payment card to effect a payment and/ or a cash withdrawal transaction with a payment service provider.

# 2 Structure of the cards market and payments infrastructure

This chapter shows card payment schemes (Sub-chapter 2.1) and payments infrastructure by accepting devices for payment cards, such as ATMs and EFTPOS terminals (Sub-chapter 2.2).



Source: CNB.

#### 2.1 Card payment schemes

'Card payment scheme' means a set of functions, procedures, rules and devices enabling the holder of a payment card to effect a card-based payment transaction and/or cash withdrawal with a payment service provider.

In the RC, two models of card schemes are recognised: the model with four stakeholders, i.e. the four-party card scheme and the model with three parties or stakeholders, i.e. the three-party card scheme.

#### Four-party card scheme in the RC

In the four-party card scheme in the RC the stakeholders are: the cardholder – payer, the merchant – payee, the payment service provider as the payment card issuer (hereinafter referred to as 'issuer') and the payment service provider as the payment card acquirer (hereinafter referred to as 'acquirer').

- Cardholder payer: consumer and/or non-consumer, i.e. a natural and/or legal person initiating a card-based payment transaction using a payment card.
- Merchant payee: legal or natural person acquiring a payment transaction executed using an issuer's payment card that has established an agreement with the acquirer.
- Issuer: payment service provider that has issued the cardholder (payer) with the payment card that serves to initiate card-based payment transactions.

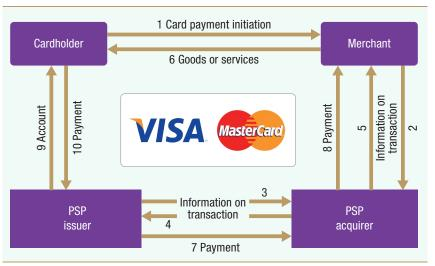


Chart 1 Four-party card scheme in the RC

Note: The figure shows the course of a card-based payment transaction between the cardholder, the merchant, the acquirer and the issuer at a physical point of sale (EFTPOS terminal) with the presence of the cardholder. Source: CNB.  Acquirer: payment service provider that provides the acquiring of a payment transaction executed using a payment card and the processing of a card-based payment transaction for the payee (merchant), which results in the transfer of cash to the payee (merchant).

The course of execution of a card payment in the four-party card scheme between the cardholder, the merchant, the acquirer and the issuer at a physical point of sale, i.e. EFTPOS terminal with the physical presence of the cardholder:

- 1. The cardholder uses a payment card at a merchant's to initiate a card payment for the purchase of goods or services.
- 2. The cardholder initiates a card-based payment transaction to the acquirer at an EFTPOS terminal, through the merchant, i.e. data are transmitted to the acquirer through the EFTPOS terminal.
- 3. The acquirer forwards the data on the transaction to the issuer for authorisation.
- 4. The issuer verifies and authorises the transaction and notifies the acquirer about it.
- 5. After receiving the authorisation from the issuer, the acquirer notifies the merchant about it through the EFTPOS terminal.
- 6. After the transaction has been authorised, the merchant delivers the goods and services to the cardholder.
- 7. The issuer forwards the amount to the acquirer for the purchase of goods or services carried out through a payment card.
- 8. The acquirer makes funds available to the merchant.
- 9. The issuer sends data on the cost of the transaction made through the payment card to the cardholder.
- 10. The cardholder settles the obligation for the transaction made through the payment card.

Currently, MasterCard<sup>®</sup> and Visa<sup>®</sup> four-party card schemes operate in the territory of the RC. Both debit and credit payment cards are issued in the four-party card scheme. In 2021, in all, 23 issuers/stakeholders of the four-party card scheme were recorded.

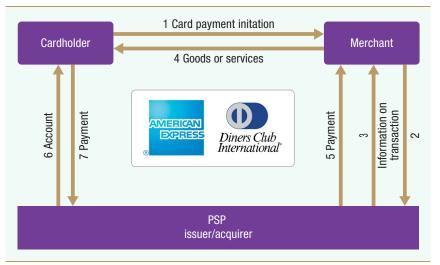
#### Three-party card scheme in the RC

In the three-party card scheme in the RC the stakeholders are: the cardholder – payer, the merchant – payee, the payment service provider as the payment card issuer (hereinafter referred to as 'issuer'), which is at the same time the payment service provider as the acquirer of a payment transaction executed using a payment card (hereinafter referred to as 'acquirer').

- Cardholder payer: consumer and/or non-consumer, i.e. a natural and/ or legal person initiating a card transaction using a payment card.
- Merchant payee: legal or natural person payee, acquiring a payment transaction executed using an issuer's payment card that has established an agreement with the acquirer.
- Issuer/acquirer: in the three-party card scheme, the same payment service provider is the issuer and the acquirer.

As the issuer, the payment service provider is bound by a contract with the cardholder, and it has issued the cardholder (the payer) with a payment card, which serves for initiating card-based payment transactions.

As the acquirer, the payment service provider is bound by a contract with the payee (merchant), to whom it ensures the acquiring of the payment transaction executed using a payment card and the processing of the card-based payment transaction, which results in the transfer of funds to the payee (merchant).



#### Chart 2 Three-party card scheme in the RC

Note: The figure shows the course of a card-based payment transaction between the cardholder, the merchant, the acquirer and the issuer at a physical point of sale (EFTPOS terminal) with the presence of the cardholder. Source: CNB.

The course of execution of a card payment in a three-party card scheme involving the cardholder, the acquirer and the issuer at a physical point of sale, i.e. EFTPOS terminal involving the physical presence of the cardholder:

- 1. The cardholder uses a payment card at a merchant's to initiate a card payment for the purchase of goods or services.
- 2. The cardholder initiates a card-based payment transaction to the acquirer at an EFTPOS terminal, through the merchant, i.e. data are transmitted to the acquirer through the EFTPOS terminal.

- 3. The issuer/acquirer verifies and authorises the transaction and notifies the merchant about it through the EFTPOS terminal.
- 4. After the transaction has been authorised, the merchant delivers the goods and services to the cardholder.
- 5. The issuer/acquirer makes funds available to the merchant.
- 6. The issuer/acquirer sends data on the cost of the transaction made through the payment card to the cardholder.
- 7. The cardholder settles the obligation for the transaction made through the payment card.

Three-party card schemes are usually credit card schemes and no debit cards are issued under them. One payment service provider – stakeholder in the three-party scheme was recorded in 2021 in the RC: Diners Club International®.

#### 2.2 Payments infrastructure

Data on the payments infrastructure are collected from payment service providers and from legal persons that are the owners of accepting devices for payment cards (EFTPOS terminals and ATMs) through which payment service providers – acquirers provide the payment service of acquiring payment transactions using payment cards.

In the market of the RC, on 31 December 2021, there were 123,843 terminals at which payment transactions executed using payment cards are acquired, of which 4,692 were ATMs, 118,731 EFTPOS terminals and 420 EFTPOS terminals for withdrawal and deposit that allow cardholders to initiate only the payment transactions of withdrawal and/or deposit of cash through a payment card, but not the payment of goods and services (Table 1).

Table 1 Total number of terminals acquiring payment cards in the RC

Accepting terminals	Total on 31 Dec. 2017	Total on 31 Dec. 2018	Total on 31 Dec. 2019	Total on 31 Dec. 2020	Total on 31 Dec. 2021
ATMs	4,941	5,159	5,446	4,894	4,692
EFTPOS terminals	118,621	114,361	111,172	107,654	118,731
EFTPOS terminals for withdrawal and deposit	905	967	940	682	420

Source: CNB.

### ATM

An ATM is an electromechanical terminal allowing cardholders to make cash withdrawals and/or deposits and to use the service of providing information and other services.

On 31 December 2021, 4,692 ATMs were recorded in the RC. The largest number of ATMs was recorded in the City of Zagreb (1,037), and the smallest number of ATMs in Požega-Slavonia County (46) (Table 2). The total number of ATMs in the RC had decreased by 4% from 31 December 2021 (Table 1).

Table 2 Number of ATMs by counties in the RC

on 31 December 2021				
County Total number of ATMs				
County of Zagreb	207			
Krapina-Zagorje	109			
Sisak-Moslavina	105			
Karlovac	107			
Varaždin	137			
Koprivnica-Križevci	66			
Bjelovar-Bilogora	76			
Primorje-Gorski kotar	416			
Lika-Senj	72			
Virovitica-Podravina	50			
Požega-Slavonia	46			
Slavonski Brod-Posavina	92			
Zadar	299			
Osijek-Baranja	205			
Šibenik-Knin	173			
Vukovar-Srijem	104			
Split-Dalmatia	674			
Istria	373			
Dubrovnik-Neretva	249			
Međimurje	95			
City of Zagreb	1,037			
Total	4,692			

Source: CNB.

ATMs can be broken down by functions and features.

ATM functions are divided by their payment services, i.e. by the function of cash deposit and the function of cash withdrawal.

According to their functions, we can distinguish six types of ATM in the territory of the RC: 3,802 withdrawal ATMs, 629 deposit-withdrawal ATMs, 1 terminal, 142 deposit ATMs, 117 deposit-withdrawal transaction ATMs and 1 transaction ATM.

On 31 December 2021, of the total number of ATMs, 1,195 of them were covered by a video surveillance system and 704 were in a secure location. ATMs in a secure location are ATMs located in a special

area enclosed for that purpose, physical access being secured by the application of adequate measures of physical and/or technical protection. An ATM can be categorised in both of the above features.

ATMs can be divided into contact and contactless-contact ATMs. Contact ATMs only support the acquiring of payment cards, which contain records based only on a chip and/or magnetic stripe. Contactless-contact ATMs support the acquiring of payment cards, which, in addition to the record based on a magnetic stripe and/or chip, also contain records based on contactless technology (proximity card reading, NFC, etc.).



Figure 1 Number of ATMs in the RC

Note: Data refer to the balance on the last day of each reporting month in 2021. Source: CNB.

Data shown in Figure 1 also point to an upward trend in the number of contactless-contact ATMs from 2019, that is, the ATMs that only require tapping the card on a contactless-enabled card reader and the PIN to be entered within a limited time. The described possibility is only available to users of cards with the contactless functionality. Of the total number of ATMs in the RC, 24% (in all, 1,148) are contactless ATMs, that is, they can be used by simply tapping the card and then entering the PIN.

In addition, it can be concluded from the total number of ATMs in the RC presented above that their number varies depending on the season, that is, their number increases significantly in the summer months during the tourist season. However, due to the worsened epidemiological situation in 2020, their number decreased additionally after the tourist season, so that in October 2020, the number of ATMs was 10% lower than in the same month of 2019. As regards the number of ATMs in the RC, in 2021, their number continued to vary depending on the season, so that the largest number of active ATMs, 6,492 of them, was recorded in August.

#### **EFTPOS** terminal

An EFTPOS terminal (electronic funds transfer at point of sale) is an electronic terminal allowing cardholders to initiate card-based payment transactions at a point of sale.

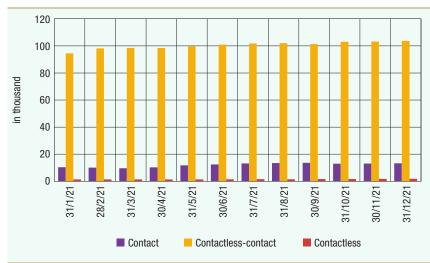
On 31 December 2021, in all 118,731 EFTPOS terminals were recorded, a 10.3% increase from 31 December 2020 (Table 1).

EFTPOS terminals can be divided into contact, contactless-contact and contactless terminals. Contact EFTPOS terminals support the acquiring of payment cards containing records based only on a chip and/or magnetic stripe. Contactless-contact EFTPOS terminals support the acquiring of payment cards, which, in addition to the record based on a magnetic stripe and/or chip, also contain records based on contactless technology (proximity card reading, NFC, etc.). Contactless EFTPOS terminals support the acquiring of payment cards containing records based on contactless technology (proximity card reading, NFC, etc.).

As in 2020, in 2021, within the category of EFTPOS terminals, the number of contactless-contact EFTPOS terminals continued to increase from 83,204, as recorded on 31 December 2020, to 118,731, as recorded on 31 December 2021, accounting for 89% of all EFTPOS terminals. The implementation of contactless EFTPOS terminals exclusively (terminals that do not enable the initiation of a transaction by inserting a card into a POS or using a magnetic stripe) was observed for the first time in 2017, and on 31 December 2017 a total of eight contactless EFTPOS terminals were recorded. The trend of the installation of contactless terminals continued in the following years, so that 1,863 of them were recorded on 31 December 2021, accounting for 1.4% of all EFTPOS terminals.

The number of contact EFTPOS terminals decreased from 23,030 to 13,253, as recorded on 31 December 2020 and 31 December 2021 respectively (Figure 2).





Note: Data refer to the balance on the last day of each reporting month in 2021. Source: CNB.

The upward trend in the number of contactless-contact terminals has been recorded since January 2014. On 31 December 2021, 103,615 contactless-contact EFTPOS terminals were recorded, accounting for a 25% increase from 31 December 2020 (Figure3).



Figure 3 Number of contactless-contact EFTPOS terminals in the RC

Note: Data refer to the balance on the last day of each reporting month. Source: CNB.

#### **EFTPOS** terminal for withdrawal and deposit

An EFTPOS terminal for withdrawal and deposit is a terminal that allows cardholders to initiate only the payment transactions of the withdrawal and/or deposit of cash using a payment card. This terminal is most frequently located in the premises of a third person, which, pursuant to a contract, operates on behalf and for the account of the payment service provider (e.g. the Financial Agency, Croatian Post, etc.).

The number of such terminals is decreasing, as confirmed by the fact that on 31 December 2021, in all 420 EFTPOS terminals for withdrawal and deposit were recorded, while on 31 December 2020, there were 682 EFTPOS terminals for withdrawal and deposit (Table 1).

# 3 Payment cards market in the RC

Statistical data on payment cards issued by payment service providers – issuers in the RC are presented in this chapter.

Payment service providers – issuers (hereinafter referred to as 'issuers') in the RC include:

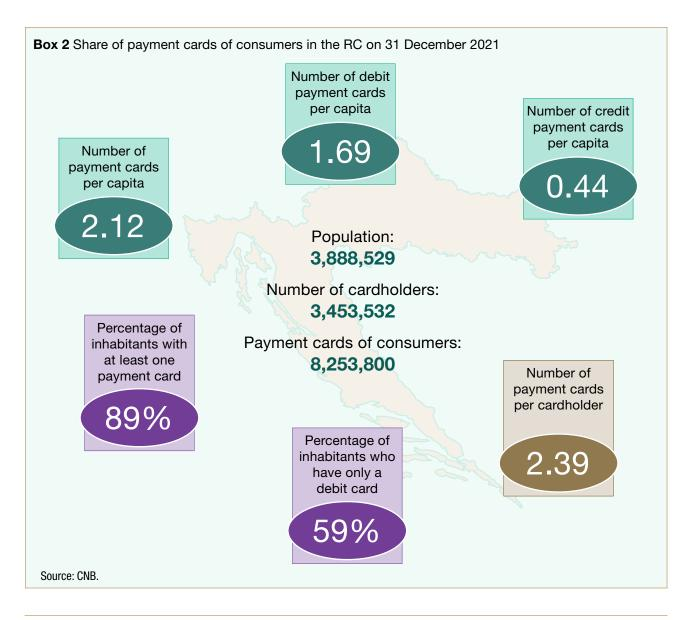
- 1. credit institutions (banks) that have obtained authorisation from the CNB, which includes the authorisation to provide the payment service of the issuance of payment cards; and
- 2. electronic money institutions<sup>3</sup> that have obtained the authorisation of the CNB to provide the payment service of issuing payment cards.

The issuer may issue several payment cards to a single cardholder. Also, a cardholder may have payment cards issued by several issuers.

The chapter is divided into three parts:

- the first part contains an overview of the number of payment cards in the market of the RC (Sub-chapter 3.1);
- the second part contains an overview of the degree of technological development of payment cards (Sub-chapter 3.1.1);
- the third part contains an overview of the number of payment cards by holder (Sub-chapter 3.2).

<sup>3</sup> Not including data submitted by electronic money institutions that at the same time carry out the activity of telecommunications services.



#### 3.1 Payment cards

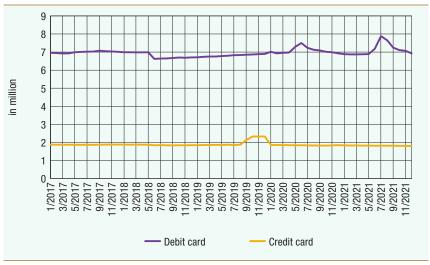
'Payment card' means a payment instrument enabling its holder to make payments for goods and services either through an accepting device for payment cards or remotely, and/or to withdraw and deposit cash and/or use other services at an ATM or at other accepting devices for payment cards and to transfer funds and which enables payment transaction initiation and its execution within a card payment scheme.

The basic breakdown of payment cards is according to maturity and settlement of expenses, i.e. according to the moment when the holder settles the expenses incurred on a payment card. Accordingly, payment cards are divided into debit (pay now), credit (pay later) and prepaid cards<sup>4</sup> (pay in advance).

- Debit payment cards (hereinafter referred to as 'debit cards') allow the holder to pay for goods and services and withdraw cash through the ATM, other terminals and over the counter at credit institutions. When using a debit card, the cardholder's payment account is debited for the incurred expense immediately after the execution of the card-based payment transaction, provided that there is coverage in the account. Coverage in the account includes the amount of any unused allowed overdraft.
- Credit payment cards (hereinafter referred to as 'credit cards') allow the holder to pay for goods and services and withdraw cash through an ATM and other terminals. The use of a credit card does not require the holder to ensure coverage in the payment account for the execution of a payment transaction at the time of its initiation. A credit line (limit) is granted to the credit card user for the execution of a payment transaction. Expenses incurred by using the credit card during a specific period are charged within deadlines defined by the agreement on the issuing of the credit card, i.e. after a specific time. Credit cards include credit, charge, revolving, delayed debit and membership cards.

On 31 December 2021, a total of 8,722,727 payment cards of consumers and business entities (non-consumers) were recorded in the RC, of which 6,920,600 were debit cards (79.3%) and 1,802,127 were credit cards (20.7%). On 31 December 2021, the total number of payment cards decreased by 0.66% from 31 December 2020. In the same period, the number of debit cards decreased by 0.06% and the number of credit cards decreased by 2.89% (Figure 4).

#### Figure 4 Number of payment cards



Note: Data refer to the total number of used, unused and blocked payment cards on the last day of each reporting month. Source: CNB.

Payment cards are issued to consumers and/or legal persons (nonconsumers). A consumer may be issued a basic and an additional payment card. A payment card user that is a business entity (nonconsumer) may be issued only the basic payment card.

On 31 December 2021, a total of 8,253,800 payment cards issued to consumers were recorded in the RC, 86.7% of which were basic payment cards (Table 3).

As explained in the introduction, payment cards are broken down into debit and credit cards. Credit cards can also be broken down by the type of contract between the issuer and cardholder and by the agreed manner of cost repayment. In accordance with the above, cards are broken down into debit cards, charge cards, revolving cards, delayed debit cards, credit cards and certain combinations of the above options.

Table 3 Number of payment cards issued in the RC by user

		Consumer	Non-consumer	
Type of payment card	Basic	Additional	Basic	Total
Debit card	5,577,812	977,877	364,911	6,920,600
Credit card	1,577,194	120,917	104,016	1,802,127
Total	7,155,006	1,098,794	468,927	8,722,727

on 31 December 2021

on 31 December 2021

Note: Data refer to the total number of payment cards on 31 December 2021. Source: CNB.

On 31 December 2021, of the total number of cards in the RC, the most represented were debit cards with the share of 79%, followed by charge cards with the share of 8%, cards with the delayed debit function with the share of 5% and revolving cards with a 4% share. The breakdown of payment cards by type is shown in Table 4.

 Table 4 Number of payment cards issued in the RC by type of card

Type of payment card	Number of payment cards	Share				
Debit card	6,920,600	79%				
Charge card	690,715	8%				
Delayed debit card	436,557	5%				
Revolving card	391,889	4%				
Credit card	181,410	2%				
Other/membership	101,556	1%				
Total	8,722,727	100%				

Note: Data refer to the total number of payment cards on 31 December 2021. Source: CNB.

A payment card is most frequently a plastic card. However, a payment card may be in/on another carrier medium, such as the mobile phone, sticker (a payment card is stored or attached to/on another carrier medium), etc. Of the total number of all payment cards, on 31 December 2021, 104,708 card stickers were recorded, of which 77,108 were debit.

#### Payment cards statuses

An issued payment card may have one of these statuses: used, unused and blocked. The sum of used, unused and blocked payment cards makes up the total number of payment cards issued in the RC shown on the last day of each reporting month.

The term 'used' means that at least one card-based payment transaction was executed with the payment card over the past year, and the term 'unused' means that no card-based payment transaction was executed with the payment card over the past year. The term 'over the past year' means one year from the last day of the reporting period (month), and not a calendar year.

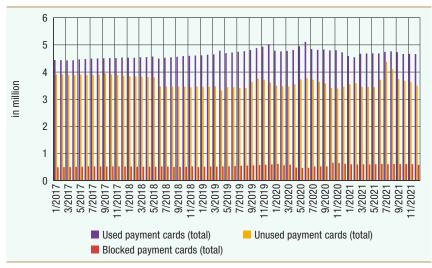
A 'blocked payment card' means a payment card in circulation that temporarily cannot be used for card-based payment transactions.

In 2021, the average monthly number of:

- used payment cards stood at 4.67 million;
- unused payment cards stood at 3.68 million;
- blocked payment cards stood at 0.59 million.

The received data on payment cards show that used cards on average accounted for 52% per month of the total number of payment cards in 2021, that is, of the total number of payment cards issued in the RC, every second card has been unused (41%) or blocked (7%) over the past year.

A presentation of the number of used, unused and blocked payment cards at the end of each month in the last four years is shown in Figure 5.



#### Figure 5 Number of used, unused and blocked payment cards

Note: Data refer to the total number of used, unused and blocked payment cards on the last day of each reporting month. Source: CNB.

#### Newly issued and deactivated payment cards

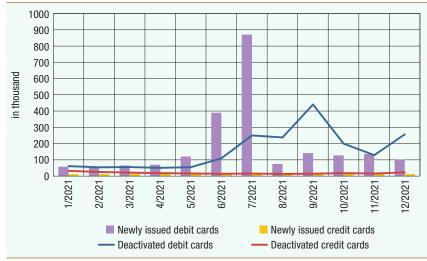
'Newly issued payment card' means a payment card that is issued to the holder for the first time during the reporting month. Data on payment cards with the status of 'newly issued' refer to the newly issued cards throughout the reporting month, and not to their status on the last day of the reporting month.

In 2021, a total of 2,380,241 payment cards were newly issued, of which 2,216,726 or 93% were debit cards and 163,515 or 7% were credit cards (Figure 6).

'Deactivated payment card' means a payment card the use of which for card-based payment transactions has been permanently disabled. Data on payment cards with the status of 'deactivated' refers to cards deactivated throughout the reporting month.

In 2021, a total of 2,134,300 payment cards were deactivated, of which 1,901,828 or 89% were debit cards and 232,472 or 11% were credit cards (Figure 6). The significant increase in the number of deactivated payment cards was a result of a business decision to replace one card brand by a different brand.

Figure 6 Number of newly issued and deactivated payment cards by type of card



Note: Data refer to the total number of newly issued and deactivated payment cards during each reporting month in 2021. Source: CNB.

#### 3.1.1 Degree of technological development of payment cards in the RC

Employing different technologies, payment card issuers in the RC issue users cards that most frequently have an EMV chip, a magnetic stripe and contactless functionality.

#### EMV chip and magnetic payment cards

Payment cards that possess both an EMV chip and a magnetic stripe (hereinafter referred to as 'EMV payment cards') currently prevail in the market of the RC, while the number of cards possessing only a magnetic stripe is constantly on the decline.

The EMV standard was started by a working group created in 1993 by the world payment organisations: Europay, MasterCard and Visa. In fact, the name EMV is derived from the initial letter of each of these three institutions. The standard covers the processing of microchip-based credit and debit cards (smart cards), i.e. it defines a set of rules the aim of which is to set up secure and smooth communication between smart cards and accepting devices for payment cards. EMV standard-based cards are a significant improvement over magnetic stripe-based cards, primarily because of the higher level of security and the prevention of card fraud.

The total number of EMV payment cards on 31 December 2021, stood at 8,594,700, accounting for 98.5% of the total number of all payment cards.

#### **Contactless and contact payment cards**

According to the technology of payment transaction initiation, cards can be divided into two basic types: contact and contactless.

- 'Contact payment card' means a payment card that enables the execution of contact card-based payment transactions and contains records based on a chip and/or magnetic stripe. Contact card-based payment transactions are initiated by swiping or inserting a payment card through/into a device (e.g. an EFTPOS terminal).
- Contactless payment card' means a payment card that enables the execution of contact and contactless card-based payment transactions and contains records based on a chip and/or magnetic stripe, and records based on contactless technology. Contactless card-based payment transactions are initiated by the payment card being brought close to an accepting device for payment cards (e.g. EFTPOS terminal) that possesses readers for contactless payments. As a rule, contactless payment cards retain all the functionalities of contact payment cards and have the additional possibility of initiating contactless card-based payment transactions.

 Table 5 Number of contact and contactless payment cards issued in the RC

 on 31 December 2021

Type of payment card	Contact	Contactless	Total
Debit card	2,462,729	4,457,871	6,920,600
Credit card	427,431	1,374,696	1,802,127
Total	2,890,160	5,832,567	8,722,727

Note: Data refer to the total number of payment cards on 31 December 2021. Source: CNB.

On 31 December 2021, of the total number of payment cards, 2,890,160 or 33.13% of them were contact and 5,832,567, i.e. 66.87% were contactless (Table 5). These data confirm that in 2021, the trend of the issuance of contactless payment cards continued in the RC. Of the total number of contactless payment cards, 4,457,871 or 76% were debit cards (Figure 7). It can be assumed that further growth in the share of contactless cards will also depend on the dynamics of the regular replacement of old cards by new ones by the issuer.

In 2021, the share of the number of contact payment cards continued to decrease from 35% (3,109,660), as recorded on 31 December 2020 to 33% (2,890,160), as recorded on 31 December 2021.



#### Figure 7 Number of contact and contactless payment cards

Notes: Data refer to the total number of contact and contactless payment cards on the last day of each reporting month. Includes used, unused and blocked payment cards. Source: CNB.

#### 3.2 Cardholders

This chapter gives an overview of the number of payment cards by holder. As already explained in the introduction, several payment cards may be issued to a single cardholder by the same issuer. Also, a cardholder may have payment cards issued by several issuers. This overview covers payment cards issued by issuers in the RC.

A cardholder may be a consumer and a business entity (non-consumer).

#### Consumer

On 31 December 2021, a total of 3,453,532 cardholders (consumers) were recorded, i.e. of the total RC population of 3,888,529<sup>5</sup>, 89% had at least one payment card.

Payment cards issued by only one issuer are held by 67.37% of all cardholders (consumers), cards issued by two issuers are held by 24.81%, and payment cards issued by three or more issuers are held by 7.82% of consumers (Table 6).

Number of PSP issuers	Number of holders	Total debit cards	Total credit cards	Total payment cards
One	2,326,682	3,653,398	421,938	4,075,336
Two	856,945	2,002,718	783,100	2,785,818
Three	218,046	687,192	354,340	1,041,532
Four	43,344	172,533	105,301	277,834
Five and more	8,515	44,352	28,928	73,280
Total	3,453,532	6,560,193	1,693,607	8,253,800

#### Table 6 Number of cardholders in the RC (consumers)

Note: Data refer to the total number on 31 December 2021. Source: CNB.

On 31 December 2021, the total number of cardholders (consumers) holding a debit card stood at 3,432,328, i.e. 88% of the population of the RC held at least one debit card. In addition, on 31 December 2021 the number of cardholders holding only a debit card stood at 2,286,823, i.e. 59% of the population of the RC held only debit cards, i.e. did not hold a credit card. The total number of cardholders (consumers) holding a credit card stood at 1,166,709 or 30% of the population of the RC.

On 31 December 2021, of the total number of cardholders (consumers) 34.52% held only one payment card, 29.46% two and 17.33% three payment cards.

#### **Business entities (non-consumers)**

On 31 December 2021, a total of 250,809 cardholders – business entities (non-consumers) were recorded.

Table 7 gives a presentation of the number of cardholders – business entities (non-consumers) by the number of issuers. It is evident that the largest number of cardholders – business entities (non-consumers), 84.12% of them, held payment cards issued by one issuer (Table 7).

Of the total number of cardholders (non-consumers) 62.75% held only one payment card, and 20.96% two payment cards.

Table 7 Number of cardholders in the RC – business entities (non-consumers)

Number of PSP issuers	Number of holders	Total debit cards	Total credit cards	Total payment cards
One	210,978	269,457	29,529	298,986
Тwo	31,655	61,138	46,415	107,553
Three	6,360	22,143	19,083	41,226
Four	1,455	7,248	6,926	14,174
Five and more	361	4,793	2,195	6,988
Total	250,809	364,779	104,148	468,927

Note: Data refer to the total number on 31 December 2021. Source: CNB.

# 4 Card-based payment transactions

This chapter presents statistical data on the total number and value of national and international payment transactions made using payment cards issued by payment service providers – issuers in the RC.

Payment service providers – issuers (hereinafter referred to as 'issuers') in the RC include:

- credit institutions (banks) that have obtained authorisation from the CNB, which includes the authorisation to provide the payment service of the issuance of payment cards; and
- 2. electronic money institutions<sup>6</sup> that have obtained the authorisation of the CNB to provide the payment service of issuing payment cards.

'Card-based payment transaction' means a service based on a payment card's acquiring infrastructure and card scheme business rules to make a payment transaction by means of a debit or a credit card.

Card-based payment transactions may be:

national card-based payment transactions – card-based payment transactions the execution of which involves a payer's payment service provider (issuer) and a payee's payment service provider (acquirer), or only one payment service provider (the issuer, which is at the same time the acquirer), which operate in the RC.

The total number and value of card-based payment transactions executed in the RC by consumers and business entities (non-consumers) with an issuer's payment cards are included;

international card-based payment transactions – card-based payment transactions the execution of which involves two payment service providers, one of which (the issuer) is located in the RC, and the other (the acquirer) is located in a third country or another member state.

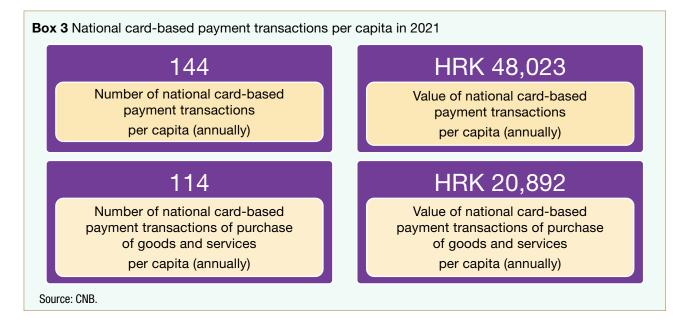
The total number and value of payment transactions executed outside the RC (in other member states or third countries) by consumers and business entities (non-consumers) with issuer's payment cards are included.

<sup>6</sup> Not including data submitted by electronic money institutions that at the same time carry out the activity of telecommunications services.

Along with the development of the payment cards market, card-based payment transactions have also developed, for they are no longer restricted to the transactions of the purchases of goods and services through EFTPOS terminals and transactions of cash withdrawal and deposit at ATMs, but also cover the transactions of the purchases of goods and services through the Internet, contractual charge transactions through a payment card and cash withdrawals through an EFTPOS terminal and other channels and methods.

The chapter is divided into three parts:

- the first part shows the total number and value of national and international card-based payment transactions executed using issuers' payment cards (Sub-chapter 4.1);
- the second part shows the total number and value of national cardbased payment transactions executed using issuers' payment cards (Sub-chapter 4.1.1);
- the third part shows the total number and value of international cardbased payment transactions executed using issuers' payment cards (Sub-chapter 4.1.2).



#### 4.1 Total card-based payment transactions

This sub-chapter presents statistical data on national and international card-based payment transactions executed by issuers' payment cards.

In 2021, 21 credit institutions and 2 electronic money institutions issued payment cards in the RC, and their users executed a total of 603.57 million of card-based payment transactions with a total value of HRK 201,303.92 million (Figure 8). In 2021, the number of total card-based payment transactions increased by 14.72%, and their value increased by 12.99% from 2020.

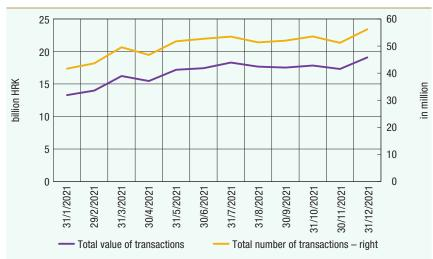


Figure 8 Number and value of national and international card-based payment transactions

Note: Data refer to the total number and value of national and international card-based payment transactions in 2021. Source: CNB.

Source. GND.

The average monthly number of card-based payment transactions executed using payment cards issued in the RC stood at 50.29 million, and the average monthly value of transactions at HRK 16,775.33 million.

On average, 10.76 card-based payment transactions were executed monthly per used payment card issued in the RC, with a total value of HRK 3,588.51.

#### 4.1.1 National card-based payment transactions

This sub-chapter presents statistical data on national card-based payment transactions executed by an issuer's payment cards.

National card-based payment transactions include:

- payment transactions of the purchases of goods and services using a payment card;
- payment transactions of cash withdrawals using a payment card;
- payment transactions of cash deposits using a payment card;
- standing orders and direct debits charged through a payment card; and
- fees, membership fees, interest and similar, charged from an issuer through a payment card.

A total of 561.73 million national card-based payment transactions with a total value of HRK 186,740.60 million were executed in the RC in 2021. In 2021, the total number of national card-based payment transactions increased by 14.05%, and their value increased by 11.51% from 2020.

 Table 8 Number and value of national card-based payment transactions by type of payment card

 in HRK

Type of payment card	Purchases of goods and services	Cash withdrawals	Cash deposits	Contractual debit	Total
Number of transactions					
Debit payment card	355,980,943	90,786,724	6,434,045		453,201,712
Credit payment card	87,222,625	3,367,183	5,830	17,931,030	108,526,668
Total	443,203,568	94,153,907	6,439,875	17,931,030	561,728,380
Value of transactions					
Debit payment card	59,742,390,772	83,008,369,350	18,496,817,937		161,247,578,059
Credit payment card	21,498,035,202	3,210,064,384	7,163,287	777,758,026	25,493,020,899
Total	81,240,425,974	86,218,433,734	18,503,981,224	777,758,026	186,740,598,958
Average value of transaction					
Debit payment card	168	914	2,875		356
Credit payment card	246	953	1,229	43	235
Total	183	916	2,873	43	332

Note: Data refer to the total number and value of national card-based payment transactions in HRK in 2021. Source: CNB.

Of all national card-based payment transactions, 453.20 million transactions, or 80.68%, were executed using debit cards, with a total value of HRK 161,247.58 million or 86.35% (Table 8). In 2021, the total number of national payment transactions executed using debit cards increased by 16.07%, and the total value increased by 12.94% from 2020.

Of all national card-based payment transactions, 108.53 million transactions, or 19.32%, were executed using credit cards, with a total value of HRK 25,493.02 million or 13.65% (Table 8). Although the share of the number and value of national card-based payment transactions decreased relative to the share of the number and value of national transactions executed using debit cards, the total number of national

payment transactions executed using credit cards in 2021 increased by 6.33% and the value of transactions increased by 3.24% from 2020.

#### National card-based payment transactions by accepting devices for payment cards

Of the total number of national card-based payment transactions in 2021, broken down by accepting devices for payment cards, the following were executed:

- through ATMs: 99.16 million card-based payment transactions with a total value of HRK 101,863.16 million;
- through EFTPOS terminals: 422.06 million card-based payment transactions with a total value of HRK 75,166.57 million;
- through the Internet: 20.86 million card-based payment transactions with a total value of HRK 5,993.59 million;
- through EFTPOS terminals for withdrawal and deposit: 1.43 million card-based payment transactions with a total value of HRK 2,812.58 million;
- **by mobile telephone**: 0.12 million card-based payment transactions with a total value of HRK 3.4 million; and
- **other**: covers 18.09 million direct debit, fee and interest transactions, with a total value of HRK 870.66 million.

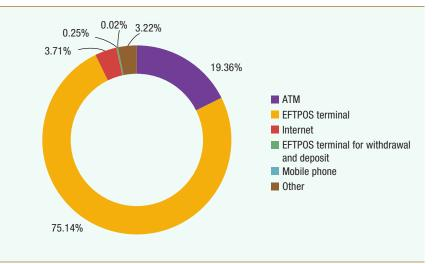


Figure 9 Number of national card-based payment transactions by accepting devices for payment cards

Note: Data refer to the total number of national card-based payment transactions in 2021. Source: CNB.

It is evident from the data shown that 75.15% of national card-based payment transactions were executed through EFTPOS terminals, and 19.36% through ATMs (Figure 9). The value of transactions, however, shows an inverse ratio: in terms of the total value of national card-based payment transactions, ATM transactions accounted for 54.55% and EFTPOS terminals 40.25% (Figure 10).

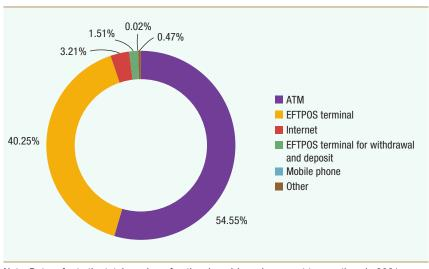
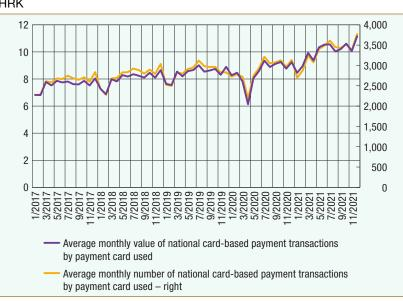


Figure 10 Value of national card-based payment transactions by accepting devices for payment cards

Note: Data refer to the total number of national card-based payment transactions in 2021. Source: CNB.

In the RC, on average 10.02 national card-based payment transactions were executed monthly per payment card used, with a total value of HRK 3,328.88 (Figure 11).

**Figure 11** Average monthly number and value of national card-based payment transactions by payment card used in HRK



Note: Data refer to the average number and value of national card-based payment transactions during each reporting month. Source: CNB.

#### Purchases of goods and services

The term 'purchases of goods and services' includes all card-based payment transactions for the purchases of goods and services executed

using an issuer's payment card through EFTPOS terminals, the Internet, mobile phone and through ATMs.

In all, 443.20 million national card-based payment transactions of the purchases of goods and services, with a total value of HRK 81,240.43 million, were executed in 2021. Of this number, 355.98 million national card-based payment transactions (80%) were executed using debit cards, with a total value of HRK 59,742.39 million or 74%. The remaining 87.22 million (20%) national card-based payment transactions of purchases of goods and services, with a total value of HRK 21,498.04 million (26%), were made using credit cards.

In 2021, the total number of national card-based payment transactions of the purchases of goods and services increased by 17.22%, and the total value increased by 16.56% from 2020.

In 2021, the average value of a national card-based payment transaction of the purchase of goods or services stood at HRK 183. The average value of a national card-based payment transaction of the purchase of goods or services in which a debit card was used stood at HRK 168 and in which a credit card was used stood at HRK 246 (Table 8).

Of the above 443.20 million national card-based payment transactions, 425.43 million transactions were executed using consumer payment cards, with a total value of HRK 73,291.25 million. Accordingly, 96% of the number and 90% of the value of national card-based payment transactions of the purchases of goods and services were executed using consumer payment cards.

The average value of a national card-based payment transaction of the purchase of goods or services in which a consumer payment card was used stood at HRK 172, while the average for a similar transaction in which a payment card of a business entity (non-consumer) was used was HRK 453.

Card-based payment transactions of the purchases of goods and services can be broken down by the function of the payment card used. The cardholder selects the function when initiating the card-based payment transaction through an accepting device for payment cards. We distinguish the following functions:

 debit function – coverage on the payment account is ensured for the execution of a card-based payment transaction at the moment of its initiation, and the card-based payment transaction is charged immediately and directly from that cardholder's payment account;

- charge function the amount of total expenses incurred through the use of this function is settled in full, in a specified time interval, most frequently by a credit transfer;
- delayed debit function the amount of total expenses incurred through the use of this function is settled in full, in a specified time interval, most frequently by direct debit of the cardholder's payment account;
- credit function every card-based payment transaction initiated using the credit function is automatically divided, at the time of its initiation, into the agreed number of repayment instalments, in other words, according to the agreed model;
- revolving function the amount of total expenses incurred through the use of this function is settled, in a specified time interval, in a percentage of the total amount; and
- instalment payment function the amount of a transaction executed through the use of this function is divided by the number of repayment instalments in a specified time interval, according to the choice of the cardholder, within the model agreed at the point of sale.

**Table 9** Number and value of national card-based payment transactions of thepurchases of goods and services by functionin HRK

Function	Number of transactions of purchases of goods and services	Value of transactions of purchases of goods and services	Average value of the transaction of purchase of goods or services
Debit function	352,328,902	57,298,840,028	163
Charge function	51,746,751	10,822,125,406	209
Function of repayment in instalments	6,541,550	7,113,893,597	1,087
Delayed debit function	20,632,046	3,759,475,580	182
Revolving function	10,444,254	1,717,416,336	164
Credit function	1,510,065	528,675,027	350
Total	443,203,568	81,240,425,974	183

Note: Data refer to the total number and value of national card-based payment transactions of purchases of goods and services in 2021. Source: CNB.

Of all national card-based payment transactions of the purchases of goods and services, 79% were executed using the debit function. The value of transactions executed by the debit function accounted for 71% of the total value of national card-based payment transactions of the purchases of goods and services. An overview of the number and value of national card-based payment transactions of the purchases of goods and services of the purchases of goods and services.

The largest average value of the national card-based payment transaction of the purchase of goods or services in the amount of HRK 1,087 was recorded for card-based payment transactions using the instalment payment function (Table 9).

### **Cash withdrawals**

'Cash withdrawals' covers payment transactions of cash withdrawals executed initiated by the payer using the issuer's payment card through an ATM, EFTPOS terminal, EFTPOS terminal for withdrawal and deposit and other channels.

In all, 94.15 million national card-based payment transactions of cash withdrawals, worth a total of HRK 86,218.43 million, were executed in 2021. Debit cards accounted for 90.79 million (96%) executed national card-based payment transactions of cash withdrawals, with a total value of HRK 83,008.37 million (96%; Table 8). Credit cards accounted for 3.4 million (4%) executed national card-based payment transactions of cash withdrawals, with a total value of HRK 3,210.07 million (4%; Table 8).

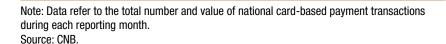
In 2021, the total number of national card-based payment transactions of cash withdrawals increased by 2.85%, and their value by 4.8% from 2020.

Of the total number of national card-based payment transactions, 90.99 million (97%) cash withdrawal transactions using consumer payment cards and 3.64 million (3%) using business entity (non-consumer) payment cards were executed.

Of the total value of national card-based payment transactions of cash withdrawal, HRK 79,995.59 million (96%) were executed using consumer payment cards, and HRK 6,222.84 million (4%) using business entity (non-consumer) payment cards.

9 10 9 8 8 7 7 6 6 billion HRK in million 5 5 4 4 3 3 2 2 1 1 0 0 Value of card-based payment transactions of cash withdrawals

Figure 12 Number and value of national card-based payment transactions of cash withdrawals



Number of card-based payment transactions of cash withdrawals - right

In 2021, the average value of a national card-based payment transaction of cash withdrawal stood at HRK 916 (with the use of a debit card the average value stood at HRK 914, while that with the use of a credit card was HRK 953).

The average value of a national card-based transaction of cash withdrawal in which a consumer payment card was used stood at HRK 879, and the corresponding value in which a payment card of a business entity (non-consumer) was used was HRK 1,966.

Of the total number of national card-based payment transactions of cash withdrawal, 96% were executed using the debit function. The value of transactions executed using the debit function accounted for 96% of the total value of national card-based payment transactions of cash withdrawal. An overview of the number and value of national card-based payment transactions of cash withdrawals by function is presented in Table 10.

The largest average value of a national card-based payment transaction of a cash withdrawal in the amount of HRK 1,154 was recorded for cardbased payment transactions using the delayed debit function (Table 10).

 Table 10 Number and value of national card-based payment transactions of cash withdrawals by function

Function	Number of transactions of cash withdrawals	Value of transactions of cash withdrawals	Average value of the transaction of a cash withdrawal
Debit function	90,668,984	82,913,662,335	914
Charge function	1,054,180	1,123,652,867	1,066
Function of repayment in instalments	120,573	96,455,361	800
Delayed debit function	963,461	1,111,989,894	1,154
Revolving function	977,336	556,615,733	570
Credit function	369,373	416,057,544	1,126
Total	94,153,907	86,218,433,734	916

in HRK

Note: Data refer to the total number and value of national card-based payment transactions of cash withdrawals in 2021. Source: CNB.

### Cash deposits

'Cash deposits' covers payment transactions of the deposits of funds to the account for payment using the issuer's payment card through ATMs, EFTPOS terminals for withdrawal and deposit and other methods (channels), but it does not include the payment transactions of cash deposits into a day/night deposit box. In all, 6.44 million national card-based cash deposit payment transactions, worth a total of HRK 18,503.98 million, were executed in 2021.

Of the total of 6.44 million national card-based payment transactions, 4.75 million (74%) cash deposit transactions were executed using consumer payment cards, with a total value of HRK 9,746.59 million, or 53% of the value of all such transactions, while 1.69 million (26%) transactions, with a total value of HRK 8,757.38 million, or 47%, were executed using the payment cards of business entities (non-consumers).

In 2021, the total number of national card-based payment transactions of cash deposits increased by 14.39%, and their value by 25.47% from 2020. The above data show that cardholders used an ATM as the channel for cash deposits to their payment accounts in 2021 more frequently than in 2020 (Figure 13).

In 2021, the average value of a national card-based payment transaction of a cash deposit stood at HRK 2,873. The average value of a national card-based payment transaction of a cash deposit in which a debit card was used stood at HRK 2,875.

2.0 700 1.8 600 1.6 500 1.4 НЩ 1.2 400 thousan billion | 1.0 300 0.8 0.6 200 0.4 100 0.2 0.0 0 Value of card-based payment transactions of cash deposits Number of card-based payment transactions of cash deposits - right

Figure 13 Number and value of national card-based payment transactions of cash deposits

Note: Data refer to the total number and value of national card-based payment transactions during each reporting month. Source: CNB.

Source: CN

The average value of a national card-based payment transaction of a cash deposit using a consumer payment card stood at HRK 2,053, while that in which a payment card of a business entity (non-consumer) was used was HRK 5,173.

#### **Contractual debit**

'Contractual debit' includes payment transactions for which collection through a payment card is contracted in advance, initiated by or through the payee; it may have the elements of a standing order or direct debit, including the cardholder's obligations to the issuer, such as fees, commissions, interest, membership fees, etc. Contractual debit may be agreed for all types of payment cards, except debit cards.

A total of 17.93 million transactions of contractual debits, worth a total of HRK 777.76 million, were executed in 2021. The largest number of transactions, 16.20 million (90%) of them, with a total value of HRK 536.87 million (69%), were fee, membership fee, interest and similar transactions, which cardholders paid through payment cards to the issuers. The remaining 1.73 million transactions (10%) were payment transactions of direct debits executed through payment cards, with a total value of HRK 240.89 million (31%).

In 2021, the average value of a contractual debit transaction stood at HRK 43. The average value of interest, fee, membership fee and similar transactions, which cardholders paid through payment cards, stood at HRK 33, while the average value of payment transactions of direct debits executed through payment cards stood at HRK 139.

### Unauthorised use (fraud)

'Unauthorised use' includes all card-based payment transactions in which unauthorised use of a payment card, or fraud, is established.

It was established that there was a total of 59,205 national card-based payment transactions of unauthorised use in 2021, worth a total of HRK 22,204,564. In 2021, the average value of a national card-based payment transaction in which unauthorised use was established came to HRK 375.

It was established that of all national card-based payment transactions, 56,009 (95%) transactions of unauthorised uses related to consumer payment cards, worth a total of HRK 20,341,488, or 91.6% and 3,196 or 5% transactions, with a total value of HRK 1,863,076, or 8.4% related to transactions using the payment cards of business entities (non-consumers).

### 4.1.2 International card-based payment transactions

This sub-chapter shows statistical data on international card-based payment transactions executed using issuers' payment cards.

International card-based payment transactions include:

- payment transactions of the purchases of goods and services using an issuer's payment cards executed outside the RC (in other member states or third countries); and
- payment transactions of cash withdrawals using an issuer's payment cards executed outside the RC (in other member states or third countries).

Data on international card-based payment transactions are shown in kuna; the original currency of the card-based payment transaction is converted to kuna at the CNB's exchange rate on the last day of the reporting period, i.e. the month for which the data are shown.

A total of 41.85 million international card-based payment transactions, worth a total of HRK 14,563.32 million, were executed in 2021. The average value of an international card-based payment transaction stood at HRK 348.

The average monthly number of international card-based payment transactions stood at 3.5 million, and the average monthly value of transactions at HRK 1,213.6 million. In 2021, the total number of international card-based payment transactions increased by 24.55% from 2020, while their total value increased by 36.33% in the same period (Figure 14).

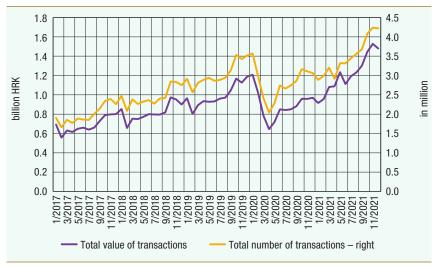
Of the total number and value of international card-based payment transactions, 95.59% of the number and 88.74% of the value of international card-based payment transactions were executed with the use of consumer cards, while 4.41% of the number and 11.26% of the value of international card-based payment transactions were executed with the use of the cards of business entities (non-consumers).

International card-based payment transactions were executed in 129 currencies and 205 countries.

From the received data on international card-based payment transactions broken down by countries it is evident that in the ten most represented countries (the Netherlands, Bosnia and Herzegovina, Slovenia, Germany, Italy, the United States, Lithuania, the United Kingdom, Ireland and Luxembourg) the total value of card-based

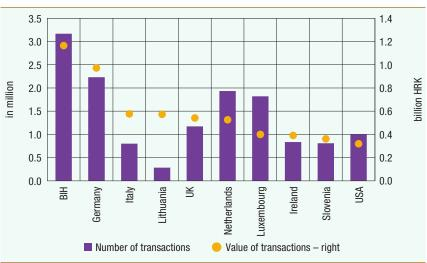
### Figure 14 Number and value of international card-based payment transactions

in HRK



Note: Data refer to the total number and value of international card-based payment transactions during each reporting month. Source: CNB.

payment transactions stood at HRK 5,812.81 million, accounting for 40% of the total value of all international card-based payment transactions (Figure 15).



**Figure 15** Number and value of international card-based payment transactions – the most represented countries

Notes: Data refer to the total number and value of international card-based payment transactions in 2021.

The value of transactions converted to HRK on the last day of each reporting period. Source: CNB.

Figure 15 shows states in which holders of the payment card issued in the RC executed the total value of card-based payment transactions with a total value of over HRK 300 million.

# 5 Acquiring of payment transactions executed using payment cards

This chapter shows statistical data of payment service providers – acquirers on the number and value of acquiring transactions executed using payment cards through an accepting device for payment cards.

Payment service providers – acquirers (hereinafter referred to as 'acquirers') in the RC include:

- credit institutions (banks) that have obtained authorisation from the CNB, which includes authorisation to provide the payment services of acquiring of payment transactions executed using payment cards;
- electronic money institutions<sup>7</sup> that have obtained authorisation from the CNB to provide the payment services of acquiring payment transactions executed using payment cards; and
- 3. payment institutions that have obtained authorisation from the CNB to provide the payment services of acquiring payment transactions executed using payment cards.

An acquirer may acquire a payment transaction executed using a payment card issued by:

- a payment service provider issuer that has obtained its authorisation or the authorisation for the provision of the service of issuing of payment cards from the CNB (hereinafter referred to as 'a Croatian issuer'); or
- a payment service provider issuer that has obtained its authorisation or the authorisation for the provision of the service of issuing of payment cards from one of the competent bodies of other EU member states or third countries (hereinafter referred to as 'a foreign issuer').

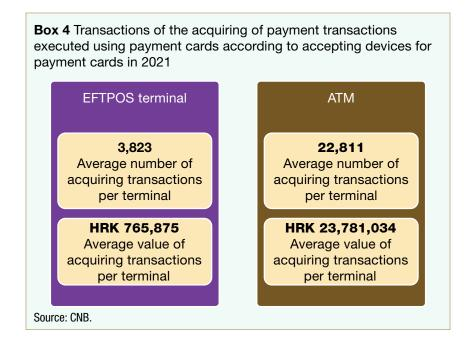
The acquiring of payment cards of Croatian issuers is divided into the acquiring of payment transactions executed using payment cards the acquirer itself has issued and the acquiring of payment transactions executed using payment cards of other Croatian issuers.

The chapter is divided into four parts:

 the first part shows the total number and value of transactions of the acquiring of payment transactions executed using payment cards of Croatian and foreign issuers (Sub-chapter 5.1);

<sup>7</sup> Not including data submitted by electronic money institutions that at the same time carry out the activity of telecommunications services.

- the second chapter shows the total number and value of transactions of the acquiring of payment transactions executed using payment cards the issuer itself has issued (own cards) and cards other Croatian issuers have issued (cards of other Croatian issuers) (Sub-chapter 5.1.1);
- the third part shows the total number and value of transactions of the acquiring of payment transactions executed using payment cards of foreign issuers (Sub-chapter 5.1.2);
- the fourth part gives a comparison of the use of payment cards and the use of cash in the RC (Sub-chapter 5.2).



### 5.1 Total acquiring of payment transactions executed using payment cards

This sub-chapter shows statistical data on the total number and value of the transactions of the acquiring of payment transactions executed using payment cards (hereinafter referred to as 'acquiring transactions') of Croatian and foreign issuers.

In all, 592.015 million acquiring transactions, with a total value of HRK 213,514.22 million, were executed in 2021 (Figure 16). In 2021, the total number of acquiring transactions increased by 20%, and their value increased by 18,7% from 2020.

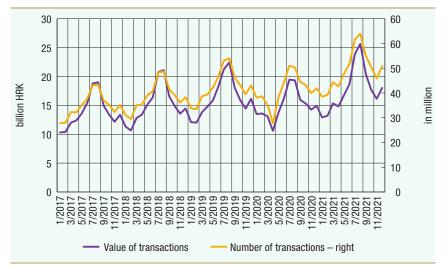


Figure 16 Number and value of transactions of acquiring in the RC

Note: Data refer to the total number and the total value of acquiring transactions in HRK during the reporting month. Source: CNB.

The data shown in Figure 16 also suggest an upward trend in the total number and value of monthly transactions of acquiring payment cards in the period from May to September. After September and the summer tourist season, the number and value of monthly transactions usually falls to the beginning of the year level. The above can be attributed to the impact of payment cards of foreign issuers. However, the figures for the number and value of monthly transactions of acquiring payment cards were somewhat smaller in 2020 than the average due to the impact of the pandemic. Market recovery as well as the increase in the number (15%) and value (9%) of acquiring transactions were noticeable in 2021 when compared to the record year 2019. As in every year, the largest number of acquiring transactions and the total value of HRK 25,660.75 million.

The acquiring service is provided at contractual merchants, i.e. business entities and private persons that pursuant to a contract with the acquirer offer the possibility of payment by payment cards through accepting devices for payment cards at their point of sale. Although physical EFTPOS terminals are traditionally the most significant among acquiring terminals, the number of new terminals, such as M-POS or virtual POS terminals, is growing.

EFTPOS terminals are physical terminals installed at a physical point of sale. M-POS and virtual POS are application solutions for the acquiring of payment cards that may be installed on any mobile terminal at a physical point of sale or for the acquiring of payment cards through the Internet.

#### **Business entities**

On 31 December 2021, a total of 29,426 contractual merchants (business entities) were recorded, of which 4,520 (15.36%) also offered the possibility of payment by payment cards through the Internet at their point of sale. The above data on 4,520 points of sale that on 31 December 2021 also offered the possibility of payment by payment cards through the Internet suggest that over the past year the number of points of sale that also offer the possibility of payment by payment cards through the Internet in the RC increased by 25.45%.

Of the total number of contractual merchants (29,426), 21,422 (72.8%) offer the possibility of payment by payment cards only through EFTPOS terminals. Furthermore, 3,484 (11.84%) contractual merchants offer the possibility of payment by payment cards only through the Internet, that is, without the possibility of purchase through a physical EFTPOS terminal. The above number of contractual merchants is shown independently of the number of acquiring locations the merchant is using. A retail chain is thus recorded as a contractual merchant, regardless of the number of points of sale and accepting devices for payment cards that are used.

Of the total of the above 29,426 contractual merchants, 19,071 or 64.81% of them have the service of acquiring contracted with only one payment service provider – acquirer, 6,330 (21.51%) of them have the service of acquiring contracted with two acquirers, and 3,052 (10.37%) with three acquirers.

#### Private persons (consumers)

On 31 December 2021, a total of 1,562 contractual merchants – natural persons were recorded, of which 1,241 (79%) had the service of acquiring through the Internet contracted. In all, 1,545 (98.91%) of them have the service of acquiring contracted with only one payment service provider – acquirer and 17 (1.09%) of them have the service of acquiring contracted with two service providers – acquirers.

Accepting devices for payment cards through which the acquiring service is provided include the ATM, the EFTPOS terminal, the Internet and the EFTPOS terminal for withdrawal and deposit (Table 11).

Table 11 Number and value of acquiring transactions by accepting device for payment cards

Payment service provider – acquirer	ATM	EFTPOS terminal	Internet	EFTPOS terminal for withdrawal and deposit	Other	Total
Number of transactions	S					
Credit institutions	106,289,831	228,890,009	1,960,017	1,628,929	0	338,768,786
Electronic money institutions and payment institutions	739,993	225,036,731	27,056,936	26,572	386,722	253,246,954
Total	107,029,824	453,926,740	29,016,953	1,655,501	386,722	592,015,740
Value of transactions, i	in HRK					
Credit institutions	110,733,390,074	42,715,888,032	1,159,466,788	3,085,034,564	0	157,693,779,458
Electronic money institutions and payment institutions	847,223,000	48,217,225,924	6,525,191,250	53,471,325	177,333,424	55,820,444,923
Total	111,580,613,074	90,933,113,956	7,684,658,038	3,138,505,889	177,333,424	213,514,224,381

Note: Data refer to the total number and value of acquiring transactions in HRK in 2021. Source: CNB.

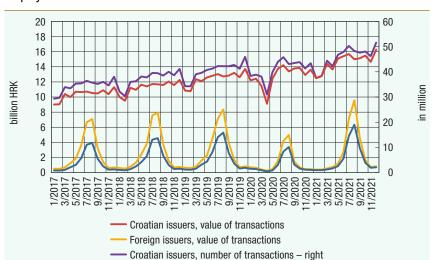
Of the total number of acquiring transactions, 18.08% of transactions were acquired through ATMs, 76.67% through EFTPOS terminals, 4.90% through the Internet, 0.28% through EFTPOS terminals for withdrawal and deposit and 0.07% were other transactions.

Of the total value of acquiring transactions, 52.26% of transactions were acquired through ATMs, 42.59% through EFTPOS terminals, 3.6% through the Internet, 1.47% through EFTPOS terminals for withdrawal and deposit and 0.08% were other transactions.

In all, 107.03 million transactions, with a total value of HRK 111,580.61 million, were acquired through ATMs in 2021. Credit institutions participated in the acquiring of payment transactions executed using payment cards primarily for the purpose of cash withdrawals through ATMs with a share of 99% in the number and value of transactions.

In all, 453.93 million transactions, worth a total of HRK 90,933.12 million, were acquired through EFTPOS terminals in 2021. Electronic money institutions and payment institutions accounted for 50.42% of the share in the number of transactions and 46.98% in the value of transactions of the total acquiring of payment transactions executed using payment cards through EFTPOS terminals.

The total number of transactions of the acquiring of payment transactions executed using payment cards through the Internet in 2021 stood at 29.02 million with a total value of HRK 7,684.66 million.



- Foreign issuers, number of transactions - right

**Figure 17** Total number and value of acquiring transactions according to payment card issuer

The average value of an acquiring transaction stood at HRK 360 in 2021:

- through EFTPOS terminals: HRK 200;
- through the Internet: HRK 264;
- through ATMs: HRK 1,042;
- through EFTPOS terminals for withdrawal and deposit: HRK 1,895; and
- through other means: HRK 458.

Of the total of 592.015 million acquiring transactions executed in 2021, 89% refer to payment cards of Croatian issuers, and 11% to those of foreign issuers. In 2021, of the total HRK 213,514.22 million's worth of acquiring transactions executed, 86% refers to payment cards of Croatian issuers, and 14% to payment cards of foreign issuers (Figure 17).

In 2021, the total number of acquiring transactions of foreign issuers increased by 90%, and their value increased by 87% from 2020.

In 2021, the total number of acquiring transactions of Croatian issuers increased by 15%, and their value increased by 12% from 2020.

In 2021, a total of 527.84 million transactions of the acquiring of payment transactions executed using payment cards of Croatian issuers were executed, worth a total of HRK 183,069.44 million, of which the following were acquired (Figure 18):

Note: Data refer to the total number and value of transactions of acquiring. Source: CNB.

- payment cards of consumers: 506.55 million transactions, worth a total of HRK 161,030.19 million; and
- payment cards of non-consumers (business entities): 21.28 million transactions, worth a total of HRK 22,039.24 million.

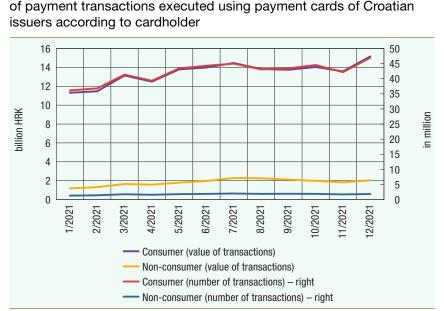
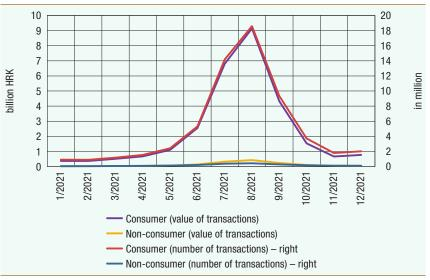


Figure 18 Total number and value of transactions of the acquiring

Note: Data refer to the total number and value of transactions of the acquiring of payment transactions executed using Croatian issuers' payment cards. Source: CNB.

In 2021, in all 64.17 million transactions of the acquiring of payment transactions executed using payment cards of foreign issuers were

**Figure 19** Total number and value of transactions of the acquiring of payment transactions executed using payment cards of foreign issuers according to cardholder



Note: Data refer to the total number and value of transactions of the acquiring of payment transactions executed using foreign issuers' payment cards. Source: CNB.

executed, worth a total of HRK 30,444.78 million, of which the following were acquired (Figure 19):

- payment cards of consumers: 61.96 million transactions, worth a total of HRK 28,870.42 million; and
- payment cards of non-consumers (business entities): 2.21 million transactions, worth a total of HRK 1,574.36 million.

The service of acquiring of payment transactions executed using payment cards may be provided for:

- the purchase of goods or services;
- cash withdrawal and deposit.

Of the total number of acquiring transactions, purchases of goods and services accounted for 82%, cash withdrawals accounted for 17% and cash deposits for 1%. In terms of value, a somewhat inverse ratio is seen: of the total value of acquiring transactions, purchases of goods and services accounted for 46%, cash withdrawals accounted for 45% and cash deposits for 8%.

The term 'purchases of goods and services' includes the transactions of the acquiring of payment transactions executed using payment cards for the purchased goods and services initiated through EFTPOS terminals, the Internet and ATMs.

In all, 483.29 million acquiring transactions for the purchases of goods and services, worth a total of HRK 98,724.86 million (own cards, cards of other Croatian issuers and cards of foreign issuers) were executed in 2021. In 2021, the total number of acquiring transactions for purchases of goods and services increased by 24%, and their value by 11% from 2020.

'Cash withdrawals' covers the transactions of the acquiring of payment transactions of cash withdrawal executed using payment cards, initiated through an ATM, EFTPOS terminal and EFTPOS terminal for withdrawal and deposit. In 2021, the total number of acquiring transactions of cash withdrawal came to 102.48 million, with a total value of HRK 96,796.31 million, an increase of 6% in the number of transactions and 9% in the value of transactions from 2020.

'Cash deposits' covers the payment transactions of acquiring executed using payment cards for the deposit of funds, initiated through ATM and EFTPOS terminals for withdrawal and deposit. In 2021, the total number of acquiring transactions of cash deposits came to 6.24 million, with a total value of HRK 17,993.05 million, an increase of 13% in the number of transactions and 24% in the value of transactions from 2020.

# 5.1.1 Acquiring of payment transactions executed using payment cards issued in the RC

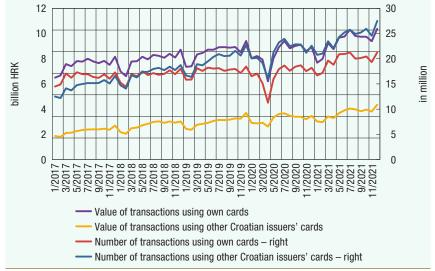
This chapter shows statistical data on the number and value of transactions of the acquiring of payment transactions executed using payment cards of Croatian issuers.

The acquiring of payment transactions executed using payment cards of Croatian issuers is divided into the acquiring of payment transactions executed using payment cards the acquirer itself has issued (hereinafter referred to as 'own cards') and the acquiring of payment transactions executed using payment cards of other Croatian issuers (hereinafter referred to as 'other Croatian issuers').

In 2021, a total of 527.84 million transactions of acquiring payment cards of Croatian issuers were executed, worth a total of HRK 183,069.44 million, of which the following were acquired (Figure 20):

- own cards: 238.85 million transactions, worth a total of HRK 131,321.44 million; and
- cards of other Croatian issuers: 290.99 million transactions, worth a total of HRK 51,747.99 million.

In 2021, the total number of acquirings of payment transactions executed using payment cards of Croatian issuers increased by 15%, and the total value increased by 12% from 2020.



**Figure 20** Number and value of transactions of the acquiring of payment transactions executed using payment cards issued in the RC

Note: Data refer to the total number and value of acquiring transactions during each reporting month. Source: CNB.

Figure 20 shows the total number and value of transactions of the acquiring of payment transactions executed using payment cards issued in the RC by issuer at a monthly level in 2017, 2018, 2019, 2020 and 2021. It is evident that acquirers most frequently acquired payment transactions executed using own cards, i.e. the cards they have issued themselves. Of the total number of transactions of the acquiring of payment transactions executed using Croatian issuers' payment cards, 18.84% of transactions were acquired through ATMs, 75.70% through EFTPOS terminals, 5.09% through the Internet and 0.36% through other means. If total values of transactions of the acquiring of Croatian issuers' payment cards are observed, 55.82% of transactions were acquired through ATMs, 38.98% through EFTPOS terminals, 3.52% through the Internet and 1.68% through other means.

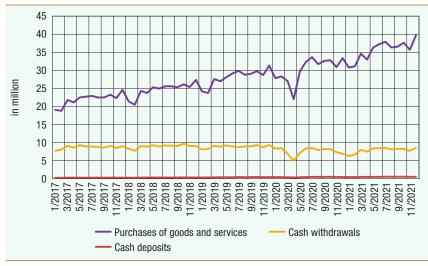
In 2021, the average value of a transaction of the acquiring of payment transactions executed using Croatian issuers' payment cards stood at:

- through EFTPOS terminals: HRK 178;
- through the Internet: HRK 239;
- through ATMs: HRK 1,027; and
- through EFTPOS terminals for withdrawal and deposit: HRK 1,889.

In 2021, the average number of transactions of the acquiring of payment transactions executed using Croatian issuers' payment cards stood at 43.98 million a month, and the average value of transactions was HRK 15,225.78 million a month.

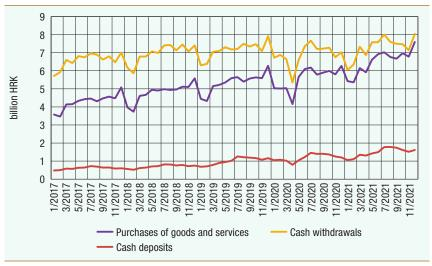
From a review of the transactions of acquiring of payment transactions executed using Croatian issuers' payment cards according to type of transaction, cash withdrawals were the most represented, accounting in the total value of acquiring transactions for 48%, followed by the purchases of goods and services, 43%, and cash deposits, 10% (Figures 21 and 22).

**Figure 21** Number of transactions of the acquiring of payment transactions executed using payment cards issued in the RC by type of transaction



Note: Data refer to the total number of transactions of acquiring during each reporting month. Source: CNB.

**Figure 22** Value of transactions of the acquiring of payment transactions executed using payment cards issued in the RC by type of transaction



Note: Data refer to the total value of transactions of acquiring during each reporting month. Source: CNB.

### Purchases of goods and services

The term 'purchases of goods and services' includes the transactions of the acquiring of payment transactions executed using payment cards for the purchased goods and services executed through EFTPOS terminals, the Internet and ATMs.

In 2021, in all, 426.81 million transactions of the acquiring of payment transactions executed using payment cards of Croatian issuers for the purchases of goods and services were recorded, worth a total of HRK 77,919.51 million.

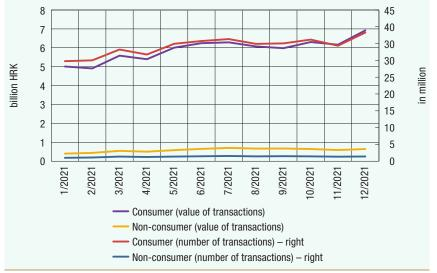
Of the total transactions of the acquiring of payment transactions for the purchases of goods and services, executed using payment cards of Croatian issuers:

- through EFTPOS terminals: 399.56 million transactions (62%) were acquired, with a total value of HRK 71,353.56 million (91.57%);
- through the Internet: 26.88 million transactions (6.30%) were acquired, with a total value of HRK 6,452.14 million (8.28%); and
- through ATMs: 0.3 million transactions (0.08%) were acquired, with a total value of HRK 113.66 million (0.15%) (most frequently the purchase of phone vouchers, plane tickets, etc.).

The average value of transactions of the acquiring of payment transactions for the purchases of goods and services, executed using payment cards of Croatian issuers in 2021 stood at:

- through EFTPOS terminals: HRK 179;
- through the Internet: HRK 240; and
- through ATMs: HRK 327.

Figure 23 Total number and value of acquiring transactions for the purchases of goods and services



Note: Data refer to the total number and value of transactions of the acquiring of Croatian issuers' payment cards for the purchases of goods and services. Source: CNB.

Of the total transactions of the acquiring of payment transactions for the purchases of goods and services, executed using payment cards of Croatian issuers (Figure 23):

- consumer: 410.54 million transactions (96%) were acquired with a total value of HRK 70,861.6 million (91%); and
- non-consumers: 16.27 million transactions (4%) with a total value of HRK 7,057.91 million (9%) were acquired.

### **Cash withdrawals**

'Cash withdrawals' covers the transactions of the acquiring of transactions for cash withdrawals, executed using payment cards through ATMs, EFTPOS terminals and EFTPOS terminals for withdrawal and deposit using a payment card and other means (over the counter, certain applications, etc.).

In all, 94.79 million transactions of the acquiring of payment transactions of cash withdrawals, executed using payment cards of Croatian issuers, worth a total of HRK 87,156.87 million, were executed in 2021.

Of all the transactions of the acquiring of payment transactions of cash withdrawals, executed using payment cards issued in the RC:

- through ATMs: 93.51 million transactions (98.65%) with a total value of HRK 85,413.48 million (98%) were acquired;
- through EFTPOS terminals for withdrawal and deposit: 1.24 million transactions (1.31%) with a total value of HRK 1,673.12 million (1.92%) were acquired;
- through EFTPOS terminals: 15,480 transactions (0.02%) with a total value of HRK 6.7 million (0.01%) were acquired; and
- through other means: 0.0256 million transactions (0.03%), with a total value of HRK 63.5 million (0.07%) were acquired.

The average value of transactions of the acquiring of payment transactions of cash withdrawals executed using payment cards issued in the RC in 2021 stood at:

- through ATMs: HRK 913;
- through EFTPOS terminals for withdrawal and deposit: HRK 1,352;
- through EFTPOS terminals: HRK 434; and
- other: HRK 2,457.

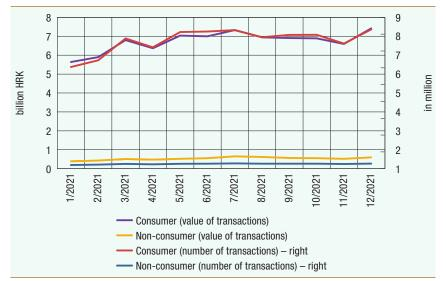


Figure 24 Total number and value of acquiring transactions for cash withdrawals

Note: Data refer to the total number and value of transactions of acquiring of Croatian issuers' payment cards for cash withdrawals. Source: CNB.

Of all the transactions of the acquiring of payment transactions of cash withdrawals executed using payment cards of Croatian issuers, using payment cards (Figure 24):

- consumers: 91.44 million transactions (96%) were acquired, with a total value of HRK 80,796.01 million (93%); and
- non-consumers: 3.35 million transactions (4%) were acquired, with a total value of HRK 6,360.85 million (7%).

### **Cash deposits**

'Cash deposits' covers payment transactions of the acquiring of payment transactions for cash deposits executed using payment cards through ATMs and EFTPOS terminals for withdrawal and deposit.

In all, 6.24 million transactions of the acquiring of payment transactions for cash deposits, executed using payment cards of Croatian issuers, worth a total of HRK 17,993.05 million, were recorded in 2021.

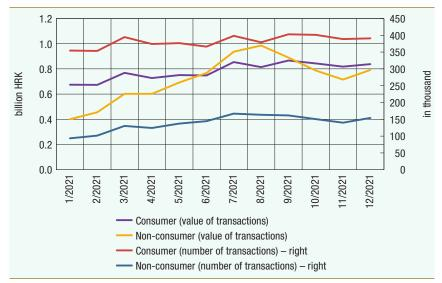
Of all the transactions of the acquiring of payment transactions for cash deposits executed using payment cards issued in the RC:

- through ATMs: 5.95 million transactions (95.29%) were acquired, with a total value of HRK 16,773.44 million (93.22%); and
- through EFTPOS terminals for withdrawal and deposit: 0.29 million transactions (4.71%) were acquired, with a total value of HRK 1,219.61 million (6.78%).

The average value of transactions of the acquiring of payment transactions for cash deposits executed using payment cards issued in the RC in 2021 stood at:

- through ATMs: HRK 2,818; and
- through EFTPOS terminals for withdrawal and deposit: HRK 4,147.

Figure 25 Total number and value of acquiring transactions for cash deposits



Note: Data refer to the total number and value of transactions of the acquiring of Croatian issuers' payment cards for cash deposits. Source: CNB.

Of all the transactions of the acquiring of payment transactions for cash deposits, executed using payment cards of Croatian issuers, using payment cards (Figure 25):

- consumer: 4.6 million transactions (73%) with a total value of HRK 9,372.58 million (52%) were acquired; and
- non-consumers: 1.66 million transactions (27%) with a total value of HRK 8,620.47 million (48%) were acquired.

# 5.1.2 Acquiring of payment transactions executed using payment cards issued abroad

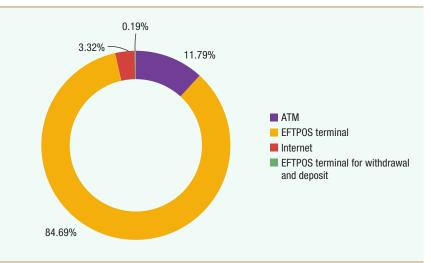
This chapter shows statistical data on the number and value of transactions of the acquiring of payment transactions executed using payment cards issued outside the RC, i.e. of foreign issuers.

In 2021, 64.17 million transactions of the acquiring of payment transactions were executed using payment cards of foreign issuers, with a total value of HRK 30,444.78 million. Thus, the total number of

transactions of the acquiring of payment transactions executed using payment cards of foreign issuers increased by 89%, and their value increased by 87% in 2021 from 2020.

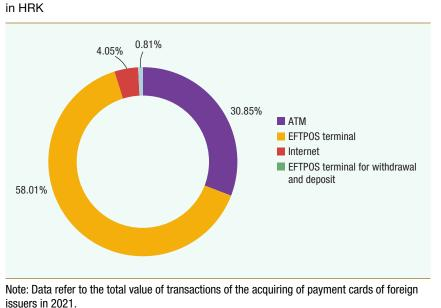
In the first three months of 2021, the value of transactions of the acquiring of payment transactions executed using payment cards of foreign issuers on average monthly stood at HRK 454.42 million. Also, from an overview of the value of acquiring transactions it is evident that the holders of payment cards issued abroad primarily used EFTPOS terminals (Figures 26 and 27).

**Figure 26** Number of transactions of the acquiring of payment transactions executed using payment cards of foreign issuers by accepting devices for payment cards



Note: Data refer to the total number of transactions of the acquiring of payment cards of foreign issuers in 2021. Source: CNB.

**Figure 27** Value of transactions of the acquiring of payment transactions executed using payment cards of foreign issuers by accepting devices for payment cards



Source: CNB.

Of all the transactions of the acquiring of payment transactions executed using payment cards of foreign issuers in 2021:

- through ATMs: 7.57 million transactions with a total value of HRK 9,393.65 million were acquired;
- through EFTPOS terminals: 54.35 million transactions with a total value of HRK 19,572.84 million were acquired;
- through the Internet: 2.13 million transactions with a total value of HRK 1,232.51 million were acquired;
- through EFTPOS terminals for withdrawal and deposit: 0.1 million transactions with a total value of HRK 245.78 million were acquired.

The average value of transactions of the acquiring of payment transactions executed using payment cards of foreign issuers stood at:

- through EFTPOS terminals: HRK 360;
- through the Internet: HRK 578;
- through ATMs: HRK 1,241; and
- through EFTPOS terminals for withdrawal and deposit: HRK 1,977.

In 2021, in all 56.48 million (88%) transactions of the acquiring of payment transactions of the purchases of goods and services, executed using payment cards of foreign issuers, were recorded, with a total value of HRK 20,805.35 million (68%), and 7.7 million (12%) transactions of the acquiring of payment transactions of cash withdrawals, executed using payment cards, with a total value of HRK 9,639.42 million (32%).

**Table 12** Number and value of transactions of the acquiring of payment cards of foreign issuers by accepting devices for payment cards and cardholders

User		Payment transaction	ATM	EFTPOS terminal	Internet	EFTPOS terminal for withdrawal and deposit	TOTAL
	Number of transactions	Purchases of goods and services	1	52,335,282	2,042,069		54,377,352
Consumer		Cash withdrawals	7,461,840			120,182	7,582,022
Consumer	Value of	Purchases of goods and services	60	18,296,947,451	1,102,735,148		19,399,682,659
	transactions	Cash withdrawals	9,234,577,852			236,159,229	9,470,737,081
	Number of transactions	Purchases of goods and services		2,014,403	89,128		2,103,531
Non consumer		Cash withdrawals	105,607			4,097	109,704
Noll-Consumer	Non-consumer Value of transactions	Purchases of goods and services		1,275,892,340	129,779,483		1,405,671,823
		Cash withdrawals	159,073,550			9,618,272	168,691,822
		Purchases of goods and services	1	54,349,685	2,131,197	0	56,480,883
Total number of transactions	transactions	Cash withdrawals	7,567,447	0	0	124,279	7,691,726
		Total	7,567,448	54,349,685	2,131,197	124,279	64,172,609
		Purchases of goods and services	60	19,572,839,791	1,232,514,631	0	20,805,354,482
Total value of transactions		Cash withdrawals	9,393,651,402	0	0	245,777,501	9,639,428,903
			9,393,651,462	19,572,839,791	1,232,514,631	245,777,501	30,444,783,385

Note: Data refer to the total number and value of transactions of the acquiring of payment cards of foreign issuers in 2021. Source: CNB.

In 2021, acquiring transactions executed with the use of payment cards of foreign issuers from a total of 205 countries were recorded. The acquiring of payment cards issued in the seven most represented countries (Germany, Austria, Italy, the United Kingdom, Slovenia, the Netherlands and the United States), accounted for 54% of the total number of transactions of the acquiring of payment transactions executed using payment cards of foreign issuers and for 66% of the total value of transactions of the acquiring of payment transactions executed using payment cards of foreign issuers.

In 2021, of the seven countries, the largest value of transactions of the acquiring of payment transactions executed by payment cards was accounted for by payment cards issued in Germany, standing at HRK 7,008.96 million. In the seven countries the largest average value by card

transaction in the amount of HRK 728 was generated using Austrian issuers' cards, and the smallest using Slovenian issuers' cards (Figure 28).

12 8 7 10 6 8 5 oillion HRK in million 6 4 3 4 2 2 1 ٥ ٥ ¥ Austria Netherlands Germany USA Italy Slovenia Number of transactions Value of transactions – right

**Figure 28** Number and value of transactions of the acquiring of payment cards of foreign issuers by the country of issuer – the nine most represented countries

Note: Data refer to the total number and value of the acquiring of payment cards of foreign issuers in the RC. Source: CNB.

### 5.2 Comparison of the use of payment cards and of cash

The obligors of fiscalisation<sup>8</sup> issued a total of 2,202.55 million invoices in 2021, with a total value of HRK 204,872.45 million. Of the total number of issued invoices, 75% of them were paid in cash, 22% by payment cards and 3% by other means (through transaction accounts, cheques, etc.). Of the total value of issued invoices, 47% relates to cash payments, 48% to payment by payment cards and 5% to payment by other means.

Figures 29 and 30 give a comparative presentation of the number and value of invoices issued that were paid in cash in the RC and the number and value of card-based payment transactions of the purchase of goods or services executed using the payment cards of Croatian and foreign issuers. The presentation shows that cash as means of payment is also considerably more represented than payment cards in the number of transactions in 2021. In July and August 2021, the value of transactions paid by payment cards for the first time exceeded the value of fiscalised invoices paid in cash (Figure 30). In 2021, the total number of invoices issued increased by 17%, and the value of fiscalised invoices increased by 21% from 2020. In 2021, relative to 2020, the number and value of invoices paid by cash increased by 13%, while the number and value of

8 According to the data of the Ministry of Finance of the RC – Tax Administration, collected based on the Cash Transaction Fiscalisation Act (Official Gazette 133/2012). card-based payment transactions of the purchase of goods or services increased by 23% and 28% respectively relative to 2020.

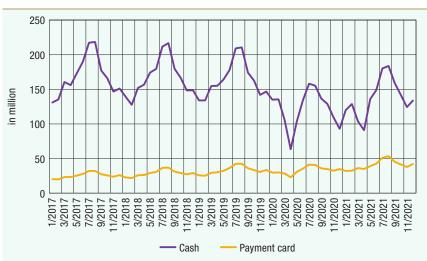
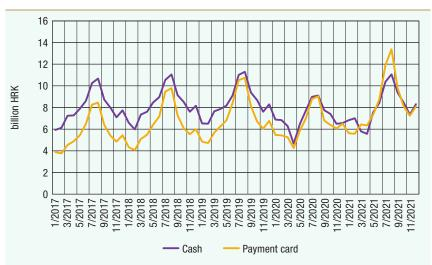


Figure 29 Comparison of the use of different payment instruments – number

Notes: Data refer to the total number during a single reporting period. Data for cash refer to the total number of invoices paid in cash. Data for payment cards refer to the total number of card-based payment transactions of the purchase of goods or services using Croatian and foreign cards. Sources: Ministry of Finance of the RC – Tax Administration and CNB.

Figure 30 Comparison of the use of different payment instruments – value in HRK



Notes: Data refer to the total value during a single reporting period. Data for cash refer to the total value of invoices paid in cash in HRK. Data for payment cards refer to the total value of card-based payment transactions of the purchase of goods or services using Croatian and foreign cards.

Sources: Ministry of Finance of the RC – Tax Administration and CNB.

The average value of a cash payment transaction in 2021 stood at HRK 44, and the average value of a national card-based payment transaction stood at HRK 204.

However, with regard to the ratio between card and cash payments, there is a continued trend of approximately every fourth fiscalised invoice being paid by card and the other three invoices in cash. At the same time, the available data on fiscalised invoices for the past three years have shown that the shares of the number and value of transactions of fiscalised invoices paid in cash are decreasing. Thus in 2019, the number of transactions paid in cash was 84%, in 2020, it was 79% and in 2021 it remained at 78%. The values of transactions of fiscalised invoices paid in cash accounted for 56%, 54% and 51% in the share of the total value of fiscalised invoices in 2019, 2020 and 2021 respectively. The rest referred to the value of transactions of fiscalised invoices paid by payment cards.

### 6 Glossary

- 'Card-based payment instrument' means each payment instrument, including the card, mobile phone, computer or any other technological device with an appropriate payment application, enabling the payer to initiate card-based payment transactions other than credit transfers or direct debits referred to in Article 2 of Regulation (EU) No 260/2012 of the European Parliament and of the Council of 14 March 2012 establishing technical and business requirements for credit transfers and direct debits in euro and amending Regulation (EC) No 924/2009 (OJ L 94, 30.3.2012).
- 'Card-based payment transaction' means a service based on a payment card's acquiring infrastructure and card scheme business rules to make a payment transaction by means of a debit or a credit card.
- 'Card payment scheme' means a set of functions, procedures, rules and devices enabling the holder of a payment card to effect a payment and/or cash withdrawal transaction with a payment service provider.
- 'Charge card' means a payment card in which at the moment a payment transaction is initiated, coverage in the payment account is not ensured, payment transactions most often being executed up to an approved credit line (limit). The user settles the expenses incurred by using a card with a charge function within a specified time interval in full at the end of a specified period, most frequently by a credit transfer.

- 'Credit card' means a payment card in which coverage on the payment account is not ensured, the user being approved a credit line (a limit) for the execution of the payment transaction. The payment card user can execute payments up to the amount of the approved credit line (the limit). The amount of each transaction executed with the use of a payment card with a credit function within a specified time interval is automatically divided into the agreed number of repayment instalments according to the agreed model.
- 'Debit card' means a payment card issued to payment account holders. The expenses incurred by this card are charged by debiting the payment account, most frequently immediately.
- 'Delayed debit card' means the payment card that is most frequently issued to payment account holders. At the moment a payment transaction is initiated, the coverage on the payment account is not ensured, and payment transactions can most often be executed up to an authorised limit. The total expenses incurred with the use of a payment card with a delayed debit function within a specified time interval are settled in full at the end of the specified time interval with the service of direct debit from the payment account.
- 'International payment transaction' means a payment transaction the execution of which involves two payment service providers one of which (of either the payee or the payer) operates in the RC, while the other payment service provider (of either the payer or the payee) operates in a third country or another member state.
- **'Member state'** means a member state of the European Union and a contracting party to the Agreement on the European Economic Area.
- 'National payment transaction' means a payment transaction the execution of which involves a payer's payment service provider and a payee's payment service provider, or only one payment service provider, which operate in the RC.
- 'Payment card' means a device enabling its holder to make payments for goods and services either at an accepting device or remotely, and/or to access cash and/or other services at an ATM or another self-service device and to transfer funds and which enables payment transaction initiation and its execution within a card payment scheme.
- 'Payment instrument' means the placing, withdrawing or transferring of funds initiated by or on behalf and for the account of the payer or by the payee, regardless of any underlying obligations between the payer and the payee.
- 'Payment service provider' means the institution defined by Article 7 of the PSA.
- 'Payment service provider acquirer' means the institution that ensures the acquiring of the payment transaction executed using a payment card.

- 'Payment service provider issuer' means the institution that has issued the payment card.
- 'Revolving card' means a payment card in which at the moment a payment transaction is initiated the coverage on the payment account is not ensured, and the user is most often granted a revolving credit line (limit) for the execution of the payment transaction. The user pays the amount of expenses incurred by using the card with a revolving function within a specified time interval partially in a determined percentage of the specific spending.
- **'Third country'** means any foreign country that is not a member state.

### 7 Appendix

### 7.1 List of tables

Table 1 Total number of terminals acquiring payment cards in the RC	15
Table 2 Number of ATMs by counties in the RC	16
Table 3 Number of payment cards issued in the RC by user	23
Table 4 Number of payment cards issued in the RC by type of card	23
Table 5 Number of contact and contactless payment cards issued in the RC	27
Table 6 Number of cardholders in the RC (consumers)	29
Table 7 Number of cardholders in the RC – business entities (non- consumers)	29
Table 8 Number and value of national card-based payment transactions by type of payment card	33
Table 9 Number and value of national card-based payment transactions of the purchases of goods and services by function	37
Table 10 Number and value of national card-based payment transactions of cash withdrawals by function	39

	Table 12 Number and value of transactions of the acquiring of payment cards of foreign issuers by accepting devices for payment cards and cardholders	61
List of b	oxes	
	Box 1 Distribution of terminals in the RC on 31 December 2021	11
	Box 2 Share of payment cards of consumers in the RC on 31 December 2021	21
	Box 3 National card-based payment transactions per capita in 2021	31
	Box 4 Transactions of the acquiring of payment transactions executed using payment cards according to accepting devices for payment cards in 2021	45
List of fig	gures and charts	
List of fig	gures and charts Chart 1 Four-party card scheme in the RC	12
List of fig	-	12 14
List of fig	Chart 1 Four-party card scheme in the RC	
List of fig	Chart 1 Four-party card scheme in the RC Chart 2 Three-party card scheme in the RC	14
List of fig	Chart 1 Four-party card scheme in the RC Chart 2 Three-party card scheme in the RC Figure 1 Number of ATMs in the RC	14 17
List of fig	Chart 1 Four-party card scheme in the RC Chart 2 Three-party card scheme in the RC Figure 1 Number of ATMs in the RC Figure 2 Number of EFTPOS terminals in the RC	14 17 19
List of fi	Chart 1 Four-party card scheme in the RC Chart 2 Three-party card scheme in the RC Figure 1 Number of ATMs in the RC Figure 2 Number of EFTPOS terminals in the RC Figure 3 Number of contactless-contact EFTPOS terminals in the RC	14 17 19 19

Table 11 Number and value of acquiring transactions by accepting

48

device for payment cards

Figure 7 Number of contact and contactless payment cards 28

7.2

7.3

Figure 8 Number and value of national and international card-based payment transactions	32
Figure 9 Number of national card-based payment transactions by accepting devices for payment cards	34
Figure 10 Value of national card-based payment transactions by accepting devices for payment cards	35
Figure 11 Average monthly number and value of national card- based payment transactions by payment card used	35
Figure 12 Number and value of national card-based payment transactions of cash withdrawals	38
Figure 13 Number and value of national card-based payment transactions of cash deposits	40
Figure 14 Number and value of international card-based payment transactions	43
Figure 15 Number and value of international card-based payment transactions – the most represented countries	43
Figure 16 Number and value of transactions of acquiring in the RC	46
Figure 17 Total number and value of acquiring transactions according to payment card issuer	49
Figure 18 Total number and value of transactions of the acquiring of payment transactions executed using payment cards of Croatian issuers according to cardholder	50
Figure 19 Total number and value of transactions of the acquiring of payment transactions executed using payment cards of foreign issuers according to cardholder	50
Figure 20 Number and value of transactions of the acquiring of payment transactions executed using payment cards issued in the RC	C 53
Figure 21 Number of transactions of the acquiring of payment transactions executed using payment cards issued in the RC by type of transaction	54

Figure 22 Value of transactions of the acquiring of payment transactions executed using payment cards issued in the RC by type of transaction	54
Figure 23 Total number and value of acquiring transactions for the purchases of goods and services	55
Figure 24 Total number and value of acquiring transactions for cash withdrawals	57
Figure 25 Total number and value of acquiring transactions for cash deposits	58
Figure 26 Number of transactions of the acquiring of payment transactions executed using payment cards of foreign issuers by accepting devices for payment cards	59
Figure 27 Value of transactions of the acquiring of payment transactions executed using payment cards of foreign issuers by accepting devices for payment cards	59
Figure 28 Number and value of transactions of the acquiring of payment cards of foreign issuers by the country of issuer – the nine most represented countries	62
Figure 29 Comparison of the use of different payment instruments – number	63
Figure 30 Comparison of the use of different payment instruments – value in HRK	63

### ISSN 1849-8930

